IDAHO STATE UNIVERSITY LIBERAL ARTS BUILDING #4 CLASSROOM REMODEL **DPW 21-225**

PROJECTS CONTACTS

OWNER IDAHO DIVISION OF PUBLIC WORKS 502 NORTH 4TH STREET P.O. BOX 83720 **BOISE, ID 83720** 208-332-1900

USER GROUP IDAHO STATE UNIVERSITY 921 SOUTH 8th AVENUE **STOP 8137** POCATELLO, ID 83209 208-282-4086

ARCHITECTURAL JENSEN-HAYES-SHROPSHIRE ARCHITECTS, P.A. 125 NORTH GARFIELD AVE POCATELLO, ID 83204 208-232-1223

ELECTRICAL MUSGROVE ENGINEERING 645 WEST 25th STREET **IDAHO FALLS, ID 83402** 208-523-2862

Idaho State UNIVERSITY


INDEX OF DRAWINGS

- TITLE, DRAWING INDEX, SYMBOLS & ABBREVIATIONS
- MAIN LEVEL DEMOLITION PLAN
- LEVEL 2 DEMOLITION PLAN
- LEVEL 3 DEMOLITION PLAN MAIN LEVEL DEMOLITION REFLECTED CEILING PLANS
- LEVEL 2 DEMOLITION REFLECTED CEILING PLANS
- LEVEL 3 DEMOLITION REFLECTED CEILING PLANS
- MAIN LEVEL FLOOR PLAN
- LEVEL 2 FLOOR PLAN A2.2 LEVEL 3 FLOOR PLAN
- MAIN LEVEL ENLARGED PLANS, CASEMORK ELEVATIONS AND SECTION

- MAIN LEVEL ENLARGED REFLECTED CEILING PLANS AND DETAILS
- LEVEL 2 ENLARGED REFLECTED CEILING PLANS AND DETAIL
- A4.2 LEVEL 3 ENLARGED REFLECTED CEILING PLANS
- A5.0 WINDOW SCHEDULES AND DETAIL


- EO.O ELECTRICAL COVER SHEET
- LIGHTING COMPLIANCE AND DETAIL
- LEVEL LIGHTING DEMOLITION AND INSTALLATION PLAN

- E4.2 ELECTRICAL DETAILS



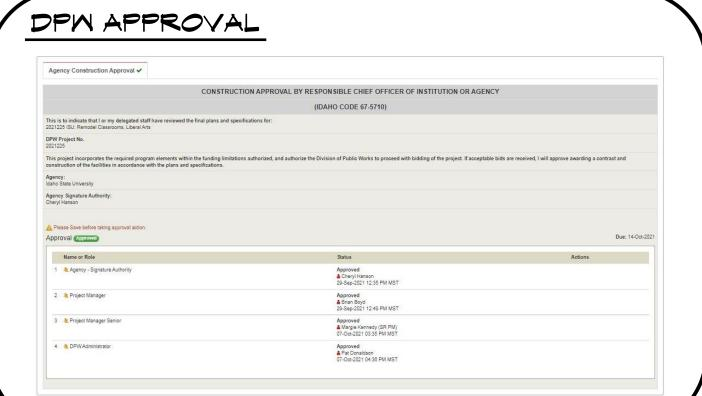
SCOTT R. LLOYD STATE OF IDAHO

H

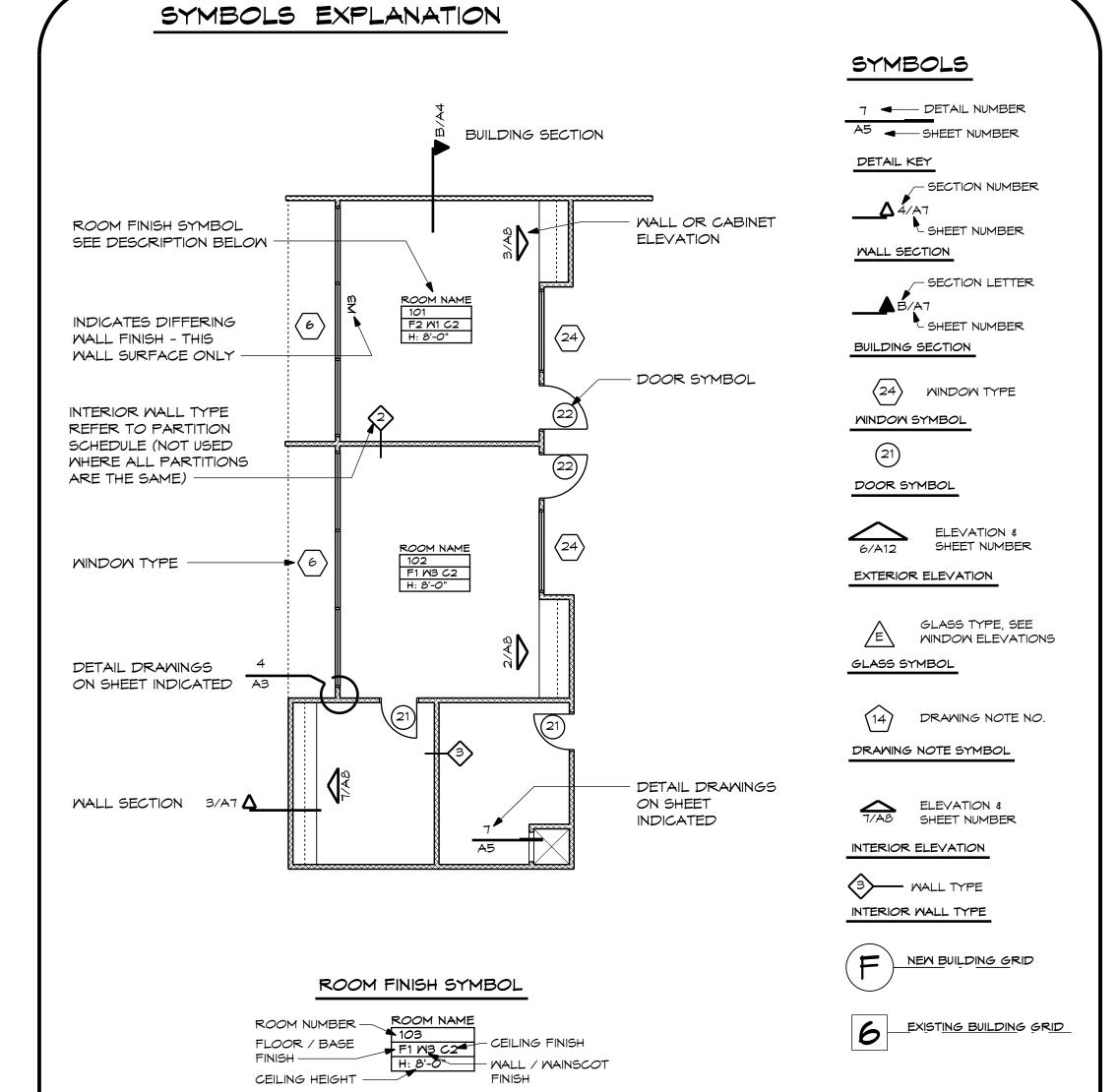


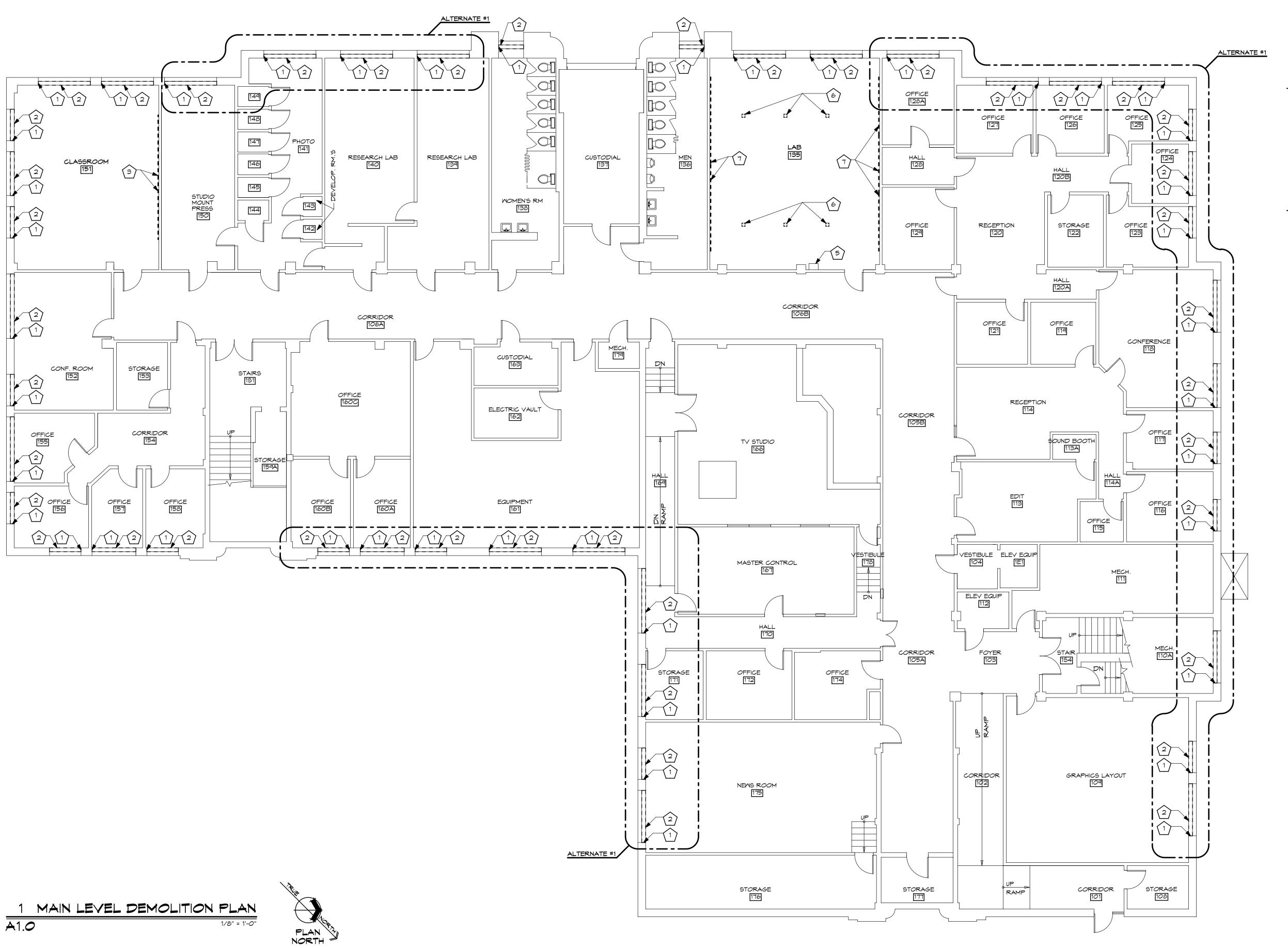
FILE NAME: 2029 Liberal Arts R14 UPDATE: 2021. 07. 16. DRAWN BY: IH

PROJECT DESCRIPTION REMODEL THE REMODEL OF CLASSROOMS IN THE ISU LIBERAL ARTS BUILDING.
REMODEL SHALL INCLUDE THE REPLACEMENT OF ALL EXISTING CEILINGS WITH NEW ACT
CEILING AND NEW LIGHTING, NEW WINDOW SILLS AND PAINTING THE WALLS OF ALL CLASSROOMS. THERE WILL BE MINIMAL FLOORING REPLACEMENT AND VISUAL DISPLAY BOARD REPLACEMENT. CODE REVIEW APPLICABLE CODE 92,840 SQ FT (EXISTING) II B (EXISTING) EXISTING BUILDING AREA TYPE OF CONSTRUCTION GROUP B (EXISTING) OCCUPANCY GROUP GROUND SNOW LOAD 45 LBS 115 MPH SEISMIC ZONE



BLD2107-00040 REVIEWED FOR CODE COMPLIANCE This approval shall not be construed to be an approval of any violation of, or variance from, Idaho's adopted codes, standards, laws or rules applicable to this project. SEPARATE BUILDING PERMIT REQUIRED FOR CONSTRUCTION



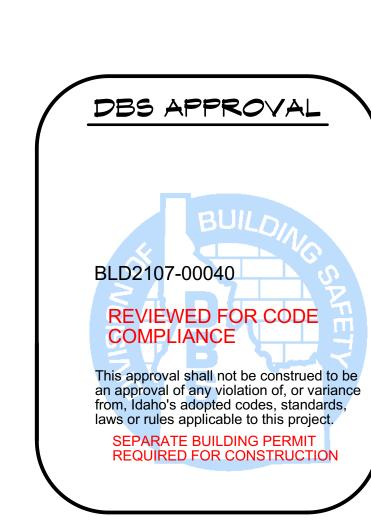





- A. CONTRACTOR TO ASSUME THAT NOT ALL WORK AREA ON A GIVEN FLOOR WILL BE TURNED OVER TO CONTRACTOR AT ONE TIME. WORK SHALL NEED TO BE COORDINATED WITH USER-GROUP
- B. ISU WORKFORCES SHALL REMOVE AND RELOCATE FURNITURE ITEMS IN WORK AREAS
- C. ROOM NUMBERS ARE UNIQUE TO THIS PROJECT AND ARE FOR CONSTRUCTION PURPOSES ONLY

KEYED NOTES: (THIS SHEET ONLY)

- SEALANTS TO BE REMOVED AROUND EXISTING WINDOW BY ABATEMENT CONTRACTOR (INTERIOR AND EXTERIOR) TYP. AT ALL WINDOWS THIS LEVEL
- (E) WINDOW SILL TO BE REMOVED BY ABATEMENT CONTRACTOR TYP. AT ALL WINDOWS THIS LEVEL
- (E) CHALKBOARD TO BE REMOVED
- (E) MARKERBOARD TO REMAIN
- (E) ELECTRICAL PANEL TO REMAIN
- (E) POWER POLES TO BE REMOVED REF. ELECTRICAL SHEETS FOR TERMINATION REQUIREMENTS
- (E) MARKERBOARD TO BE REMOVED





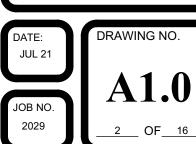
IRE
POCATELLO, IDAHO 832
(208) 232-1223

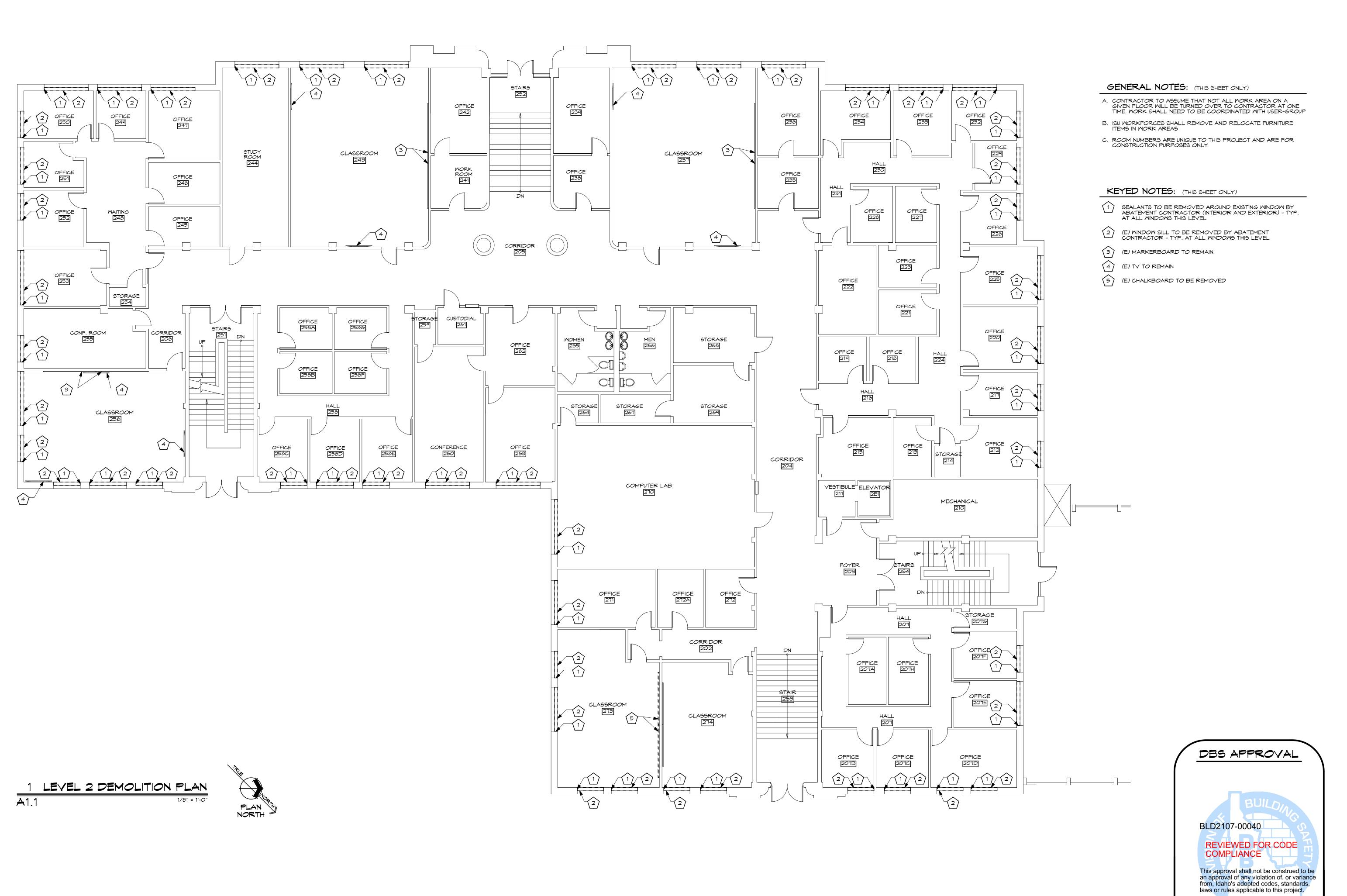
JENSEN•HAYES•SHROPSHIR
ARCHITFCTS PA


CLASSROOM REMODEL

W #21-225 - ISU LIBERAL ARTS, BLDG #4

REVISIONS:







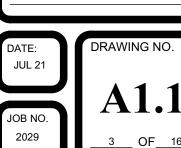
ARCHITECTS, P.A.
125 NORTH GARFIELD
POCATELLO, IDAHO 83204

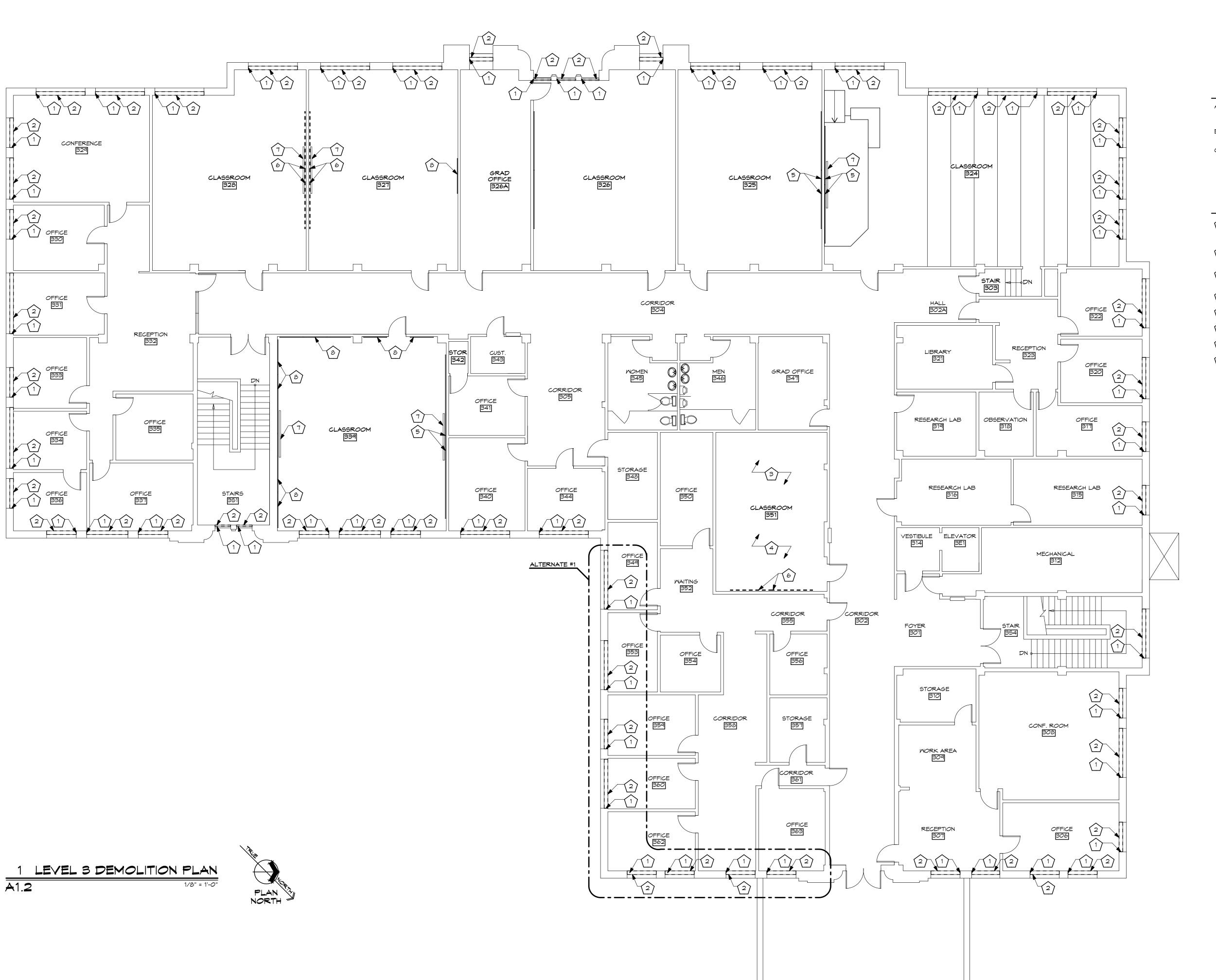
JENSEN•HAYES•SHROPSHIRE
ARCHITECTS, P.A.

CLASSROOM REMODEL
PW #21-225 - ISU LIBERAL ARTS, BLDG #4

REVISIONS:

SEPARATE BUILDING PERMIT REQUIRED FOR CONSTRUCTION



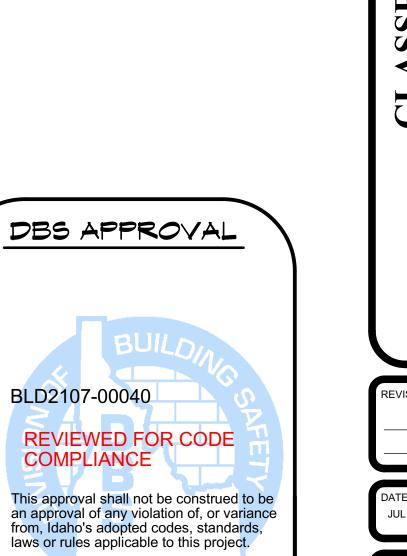




- A. CONTRACTOR TO ASSUME THAT NOT ALL WORK AREA ON A GIVEN FLOOR WILL BE TURNED OVER TO CONTRACTOR AT ONE TIME. WORK SHALL NEED TO BE COORDINATED WITH USER-GROUP
- B. ISU WORKFORCES SHALL REMOVE AND RELOCATE FURNITURE ITEMS IN WORK AREAS
- C. ROOM NUMBERS ARE UNIQUE TO THIS PROJECT AND ARE FOR CONSTRUCTION PURPOSES ONLY

KEYED NOTES: (THIS SHEET ONLY)

- SEALANTS TO BE REMOVED AROUND EXISTING WINDOW BY ABATEMENT CONTRACTOR (INTERIOR AND EXTERIOR) TYP. AT ALL WINDOWS THIS LEVEL
- (E) WINDOW SILL TO BE REMOVED BY ABATEMENT CONTRACTOR TYP. AT ALL WINDOWS THIS LEVEL
- (E) CARPET TO BE REMOVED BY AND SUBSTRATE PREPPED FOR NEW FLOOR FINISH
- (4) (E) WALL BASE TO BE REMOVED
- (E) WHITEBOARD TO REMAIN
- (6) (E) CHALKBOARD TO BE REMOVED
- (7) (E) PROJECTION SCREEN TO REMAIN
- (8) (E) VISUAL DISPLAY BOARD TO REMAIN



SEPARATE BUILDING PERMIT REQUIRED FOR CONSTRUCTION

[REMODEL GRAL ARTS, BLDG #

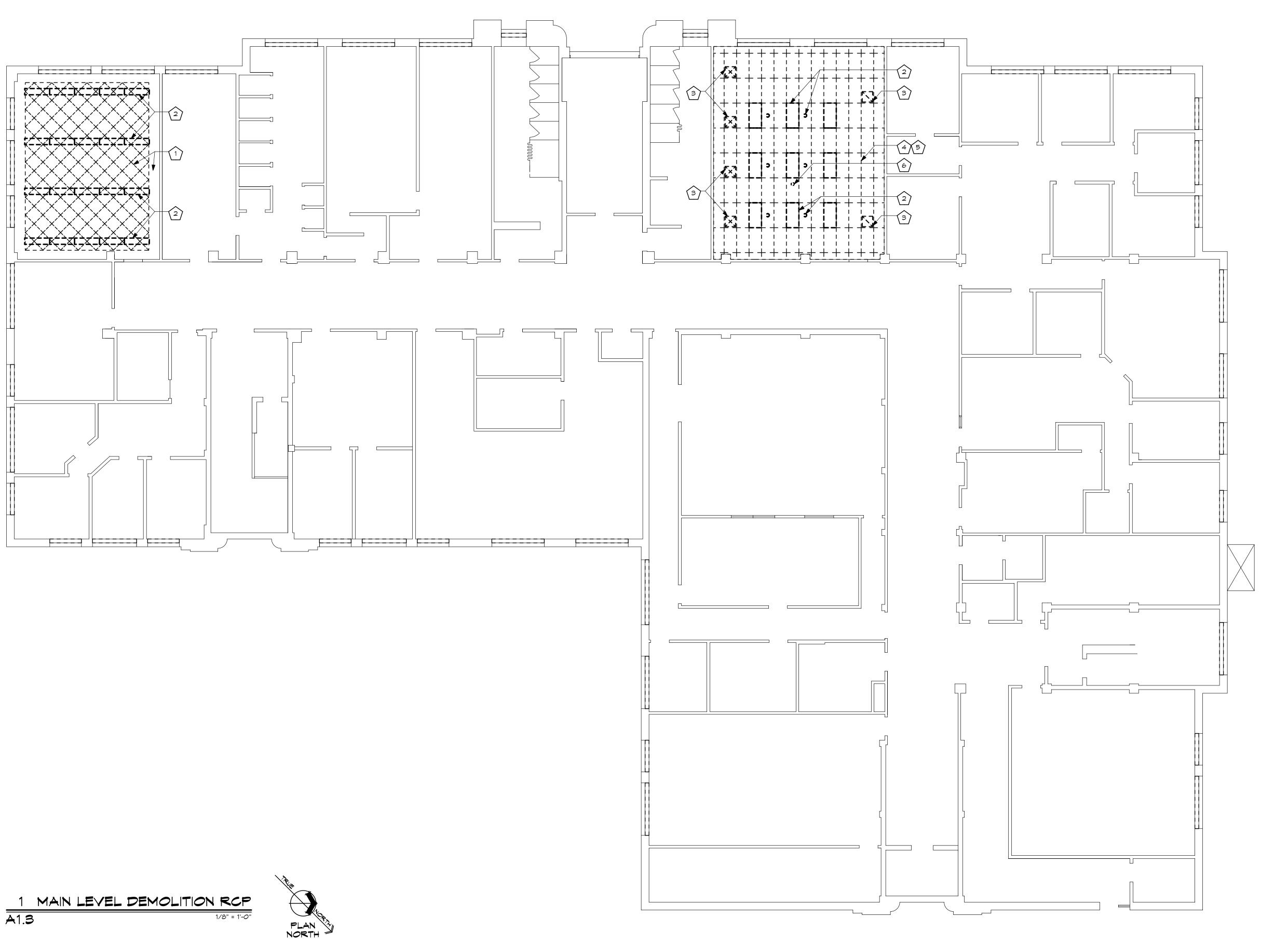
2029 FILE NAME: 2029 Liberal Arts R14 UPDATE: 2021. 07. 16.

JOB NO.

DRAWN BY: IH

LICENSED ARCHITECT AR - 986832

STATE OF IDAHO





- A. RETAIN & PROTECT EXIST. DOORS, WINDOWS, WALLS, CEILINGS AND EQUIPMENT THAT ARE SHOWN TO BE UNDISTURBED
- B. ROOM NUMBERS ARE UNIQUE TO THIS PROJECT AND ARE FOR CONSTRUCTION PURPOSES ONLY
- C. CONTRACTOR TO COORDINATE WITH USER GROUP WITH THE REMOVAL AND REINSTALLATION OF ELECT./DATA EQUIPMENT AT CEILINGS

KEYED NOTES: (THIS SHEET ONLY)

- REMOVE EXISTING GLUE-UP CEILING TILE, SUBSTRATE AND HAT CHANNELS
- 2 REMOVE EXISTING LIGHT FIXTURES REF. ELECTRICAL SHEETS

DBS APPROVAL

REVIEWED FOR CODE COMPLIANCE

This approval shall not be construed to be an approval of any violation of, or variance from, Idaho's adopted codes, standards,

SEPARATE BUILDING PERMIT REQUIRED FOR CONSTRUCTION

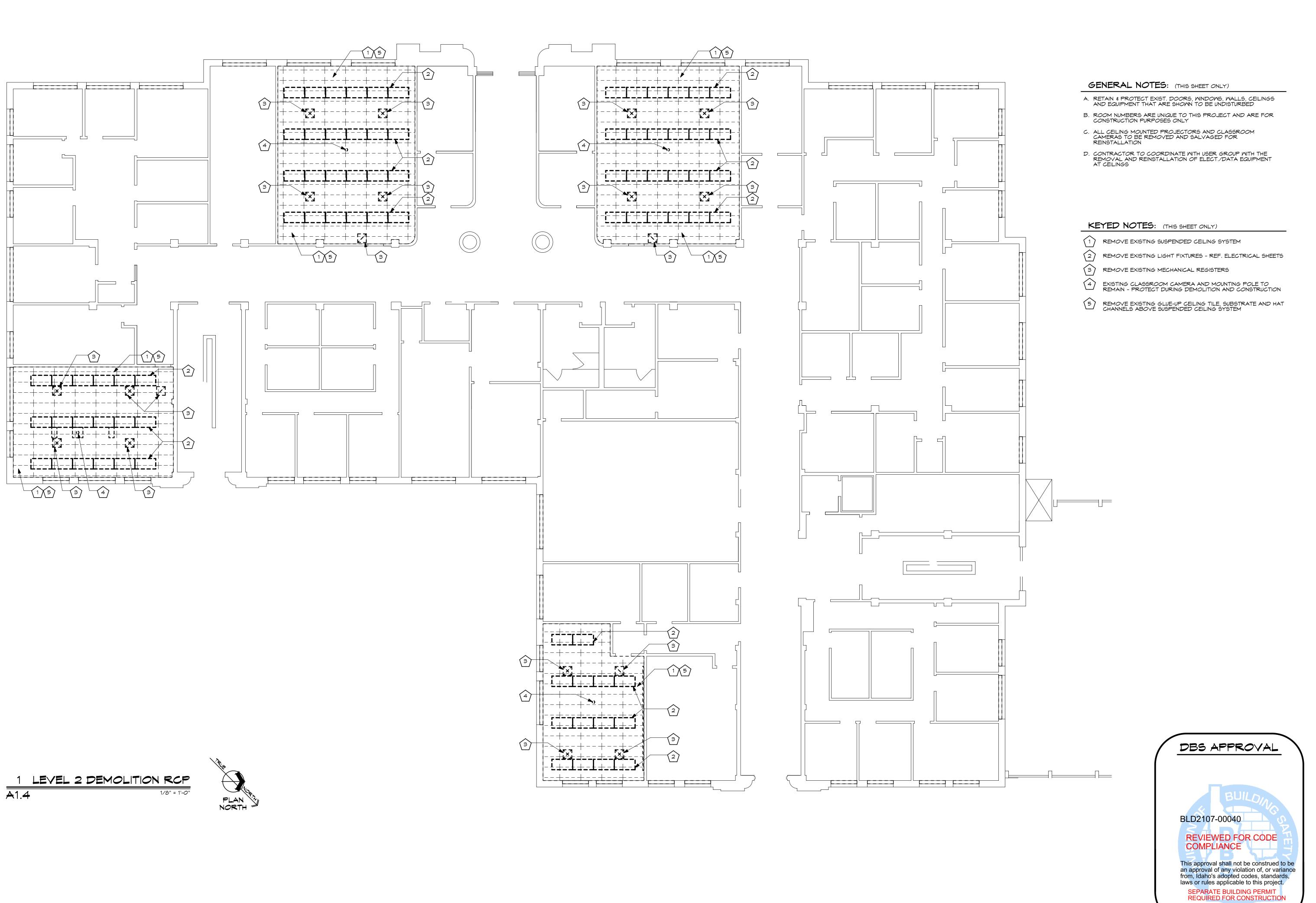
laws or rules applicable to this project.


BLD2107-00040

- REMOVE EXISTING MECHANICAL REGISTERS
- (4) REMOVE (E) SUSPENDED CEILING SYSTEM FEMOVE EXISTING GLUE-UP CEILING, SUBSTRATE AND HAT CHANNELS ABOVE SUSPENDED CEILING
- 6 REMOVE CEILING POLE MOUNT

ARCHITECT AR - 986832

SCOTT R. LLOYD STATE OF IDAHO





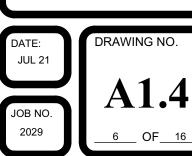
ARCHITECTS, P.A.
125 NORTH GARFIELD
POCATELLO IDAHO 83204

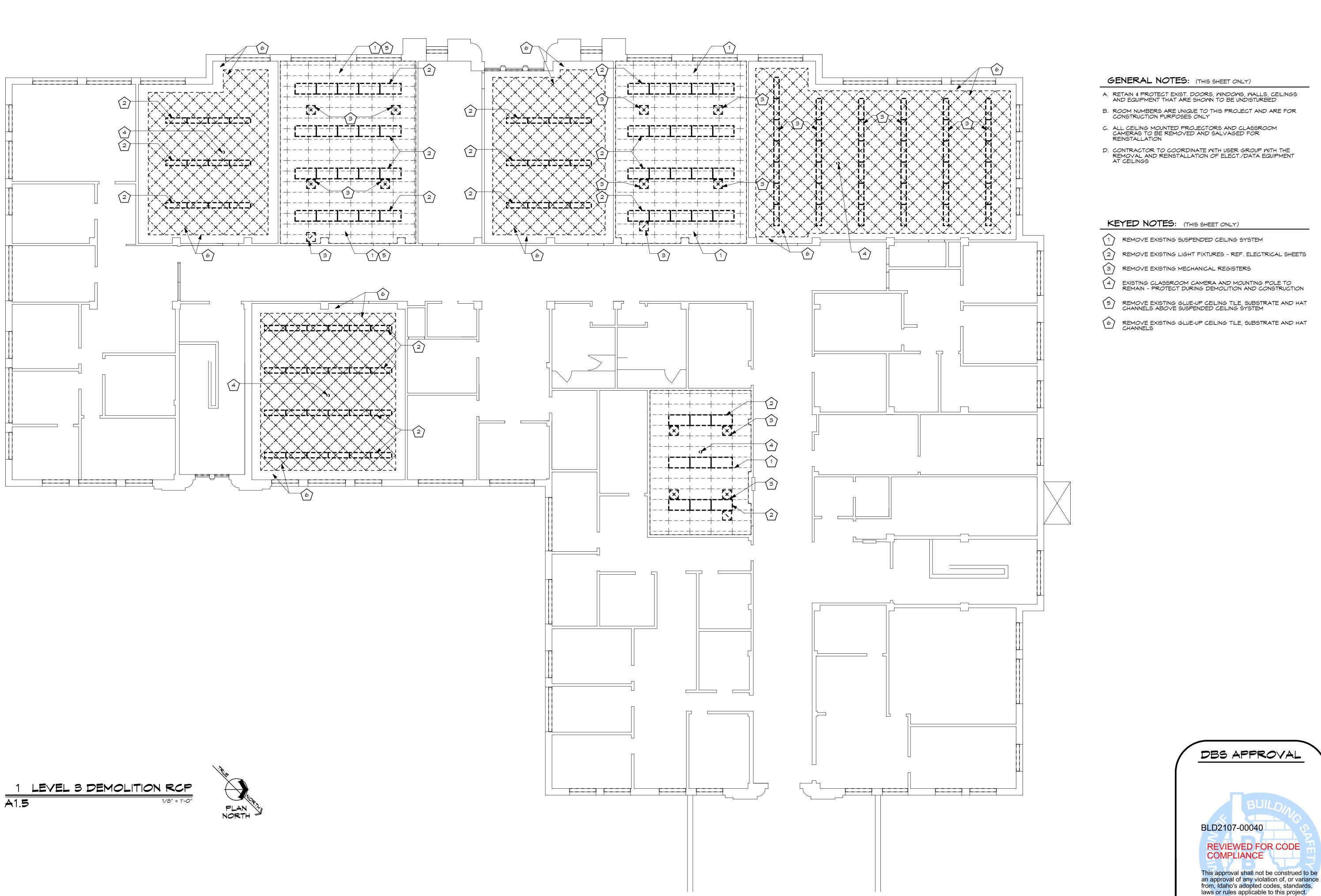
SEN•HAYES•SHROPSHIRE CHITECTS, P.A.

5 - ISU LIBERAL ARTS, BLDG #4

DPW #21-225 - ISU LIBERAL AH
LEVEL 2 DEMOLITION

REVISIONS:





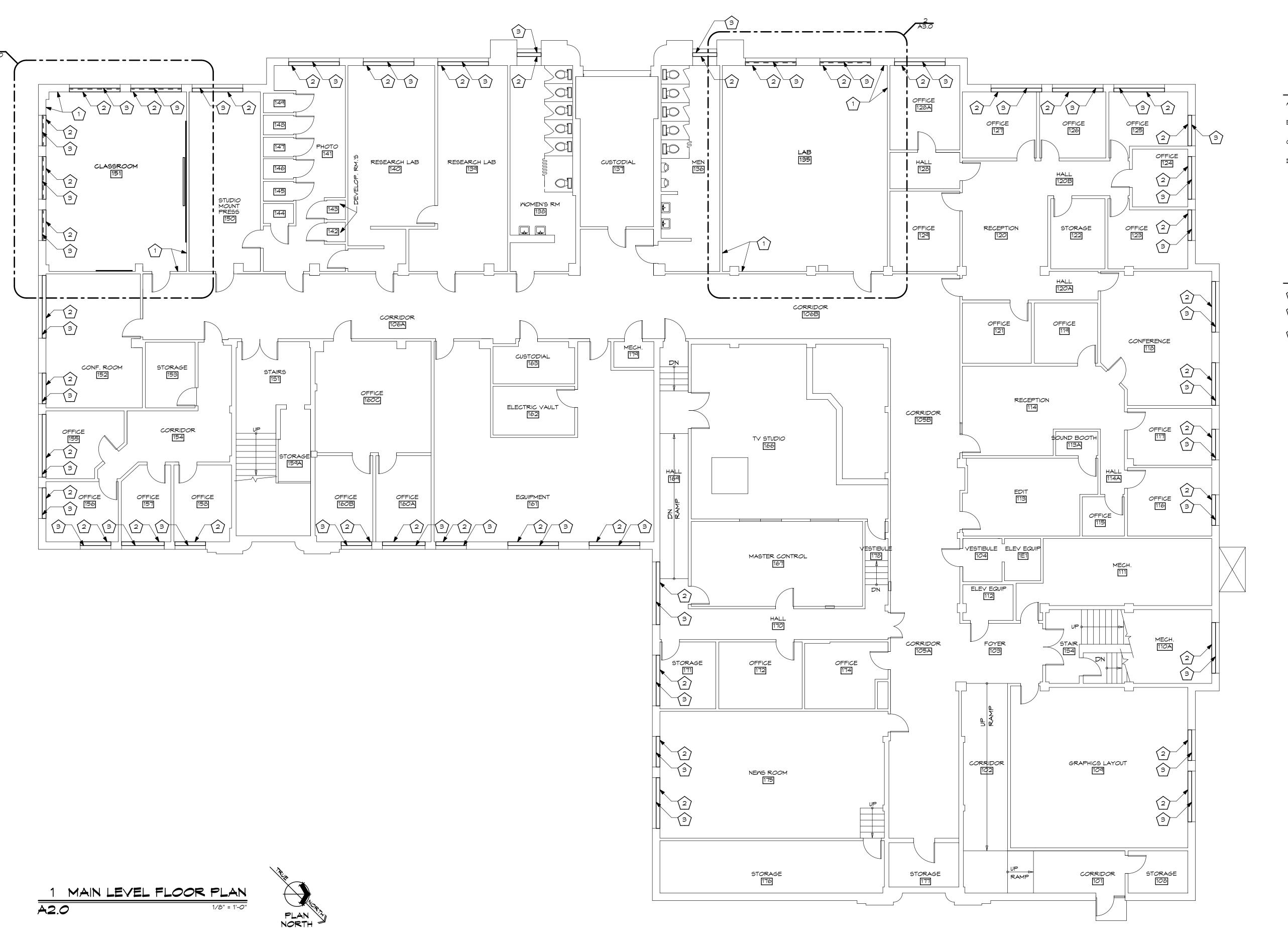
- (1) REMOVE EXISTING SUSPENDED CEILING SYSTEM
- (2) REMOVE EXISTING LIGHT FIXTURES REF. ELECTRICAL SHEETS

JOB NO.

SEPARATE BUILDING PERMIT REQUIRED FOR CONSTRUCTION

2029 FILE NAME: 2029_Liberal Arts_R14 UPDATE: 2021. 07. 16. DRAWN BY: IH

LICENSED ARCHITECT AR - 986832 SCOTT R. LLOYD STATE OF IDAHO

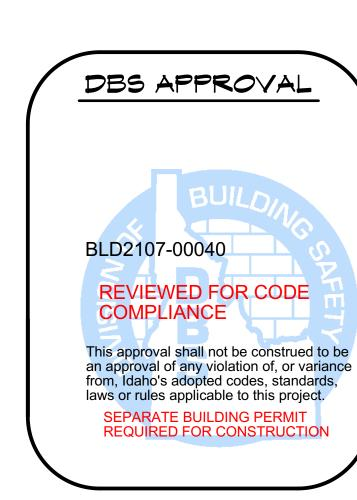


GENERAL NOTES: (THIS SHEET ONLY)

- A. RETAIN & PROTECT EXIST. DOORS, WINDOWS, WALLS, CEILINGS AND EQUIPMENT THAT ARE SHOWN TO BE UNDISTURBED
- B. OWNER SUPPLIED AND INSTALLED EQUIPMENT INDICATED ON PLANS THUSLY: [------]
- C. PATCH AND REPAIR EXIST. WALLS WHERE DAMAGE HAS OCCURED DUE TO DEMOLITION
- D. ROOM NUMBERS ARE UNIQUE TO THIS PROJECT AND ARE FOR CONSTRUCTION PURPOSES ONLY

KEYED NOTES: (THIS SHEET ONLY)

- (E) WALLS TO BE REPAINTED
- 2) NEW SOLID SURFACE WINDOW SILL AT (E) WINDOW TYP. AT ALL WINDOWS THIS LEVEL
- (E) WINDOW TO BE CAULKED AND SEALED (INTERIOR AND EXTERIOR) TYP. AT ALL WINDOWS THIS LEVEL

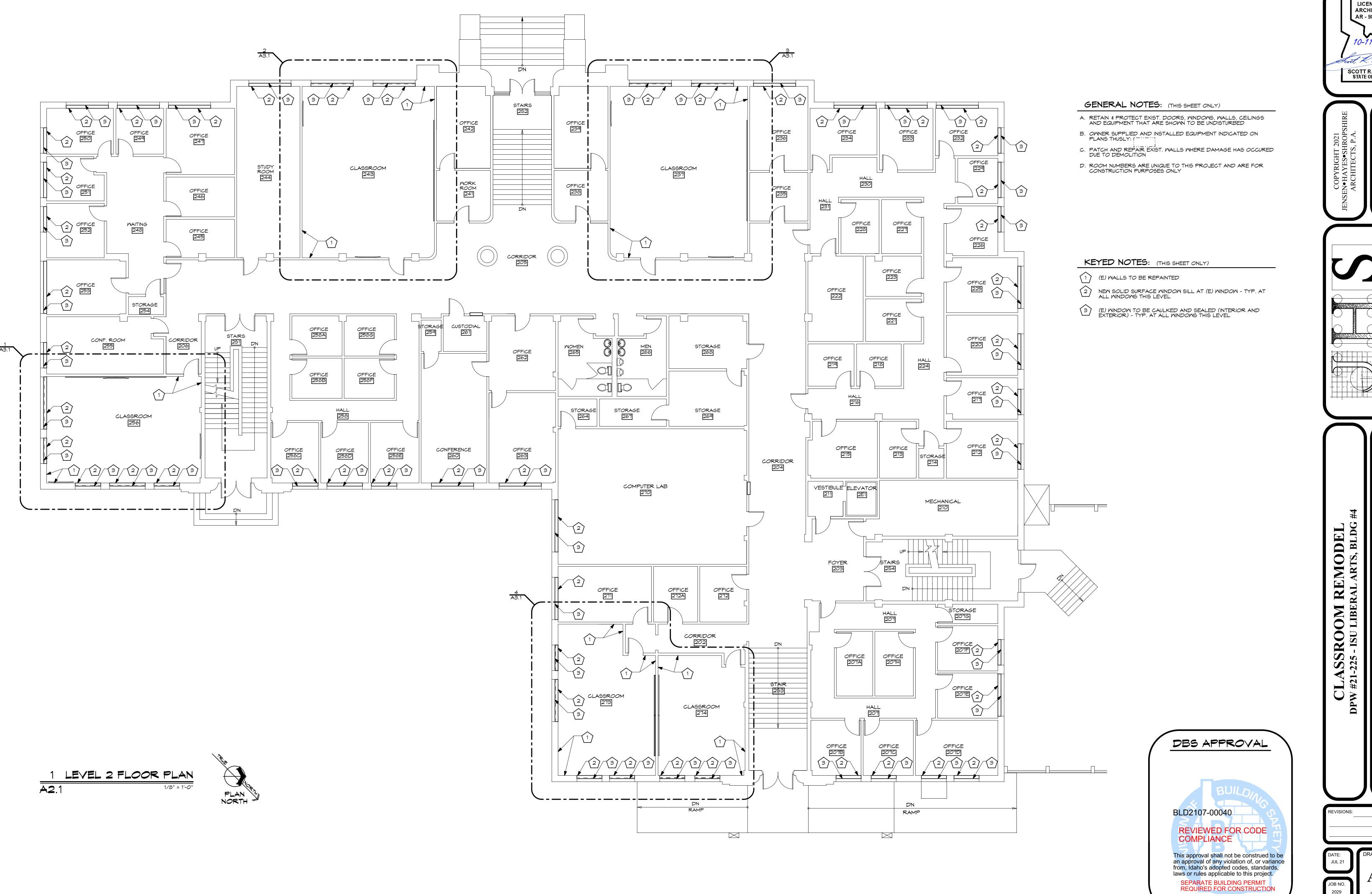




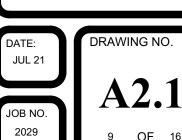
LICENSED ARCHITECT AR - 986832

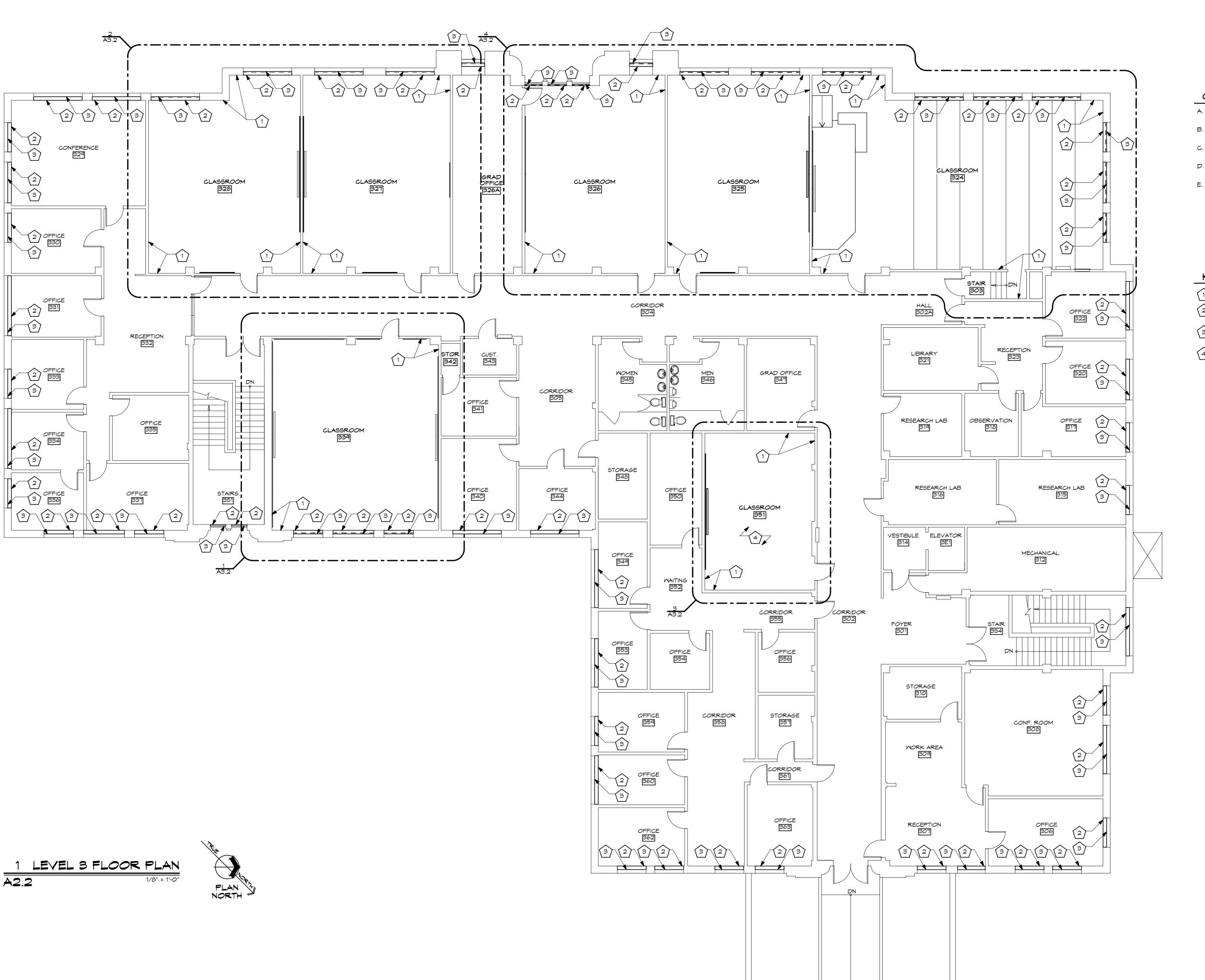
SCOTT R. LLOYD STATE OF IDAHO

JOB NO. 2029



LICENSED ARCHITECT AR - 986832 SCOTT R. LLOYD STATE OF IDAHO



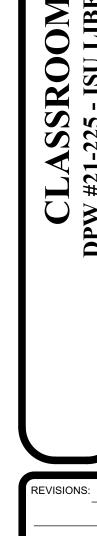




- A. RETAIN & PROTECT EXIST. DOORS, WINDOWS, WALLS, CEILINGS AND EQUIPMENT THAT ARE SHOWN TO BE UNDISTURBED
- B. OWNER SUPPLIED AND INSTALLED EQUIPMENT INDICATED ON PLANS THUSLY: [-----;
- C. PATCH AND REPAIR EXIST. WALLS WHERE DAMAGE HAS OCCURED DUE TO DEMOLITION
- D. ROOM NUMBERS ARE UNIQUE TO THIS PROJECT AND ARE FOR CONSTRUCTION PURPOSES ONLY
- E. CARPET TILE FOR CLASSROOM 351 SHALL BE 50/50 MIX OF MOHAWK STREET THREAD POP ICON #259 HIP AND MOHAWK STATE OF MIND III ENTRHRALLED II #954 DAZZLED

KEYED NOTES: (THIS SHEET ONLY)

- (E) WALLS TO BE REPAINTED
- NEW SOLID SURFACE WINDOW SILL AT (E) WINDOW TYP. AT ALL WINDOWS THIS LEVEL
- (E) WINDOW TO BE CAULKED AND SEALED (INTERIOR AND EXTERIOR) TYP. AT ALL WINDOWS THIS LEVEL
- NEW 24x24" CARPET TILE TILE PATTERN TO BE BRICK/RANDOM. SEE GENERAL NOTES FOR CARPET SELECTION




DBS APPROVAL

REVIEWED FOR CODE COMPLIANCE

This approval shall not be construed to be an approval of any violation of, or variance from, Idaho's adopted codes, standards, laws or rules applicable to this project.

SEPARATE BUILDING PERMIT REQUIRED FOR CONSTRUCTION

BLD2107-00040




ARCHITECTS, P.A.
125 NORTH GARFIELD
POCATELLO, IDAHO 83204
(208) 232-1223

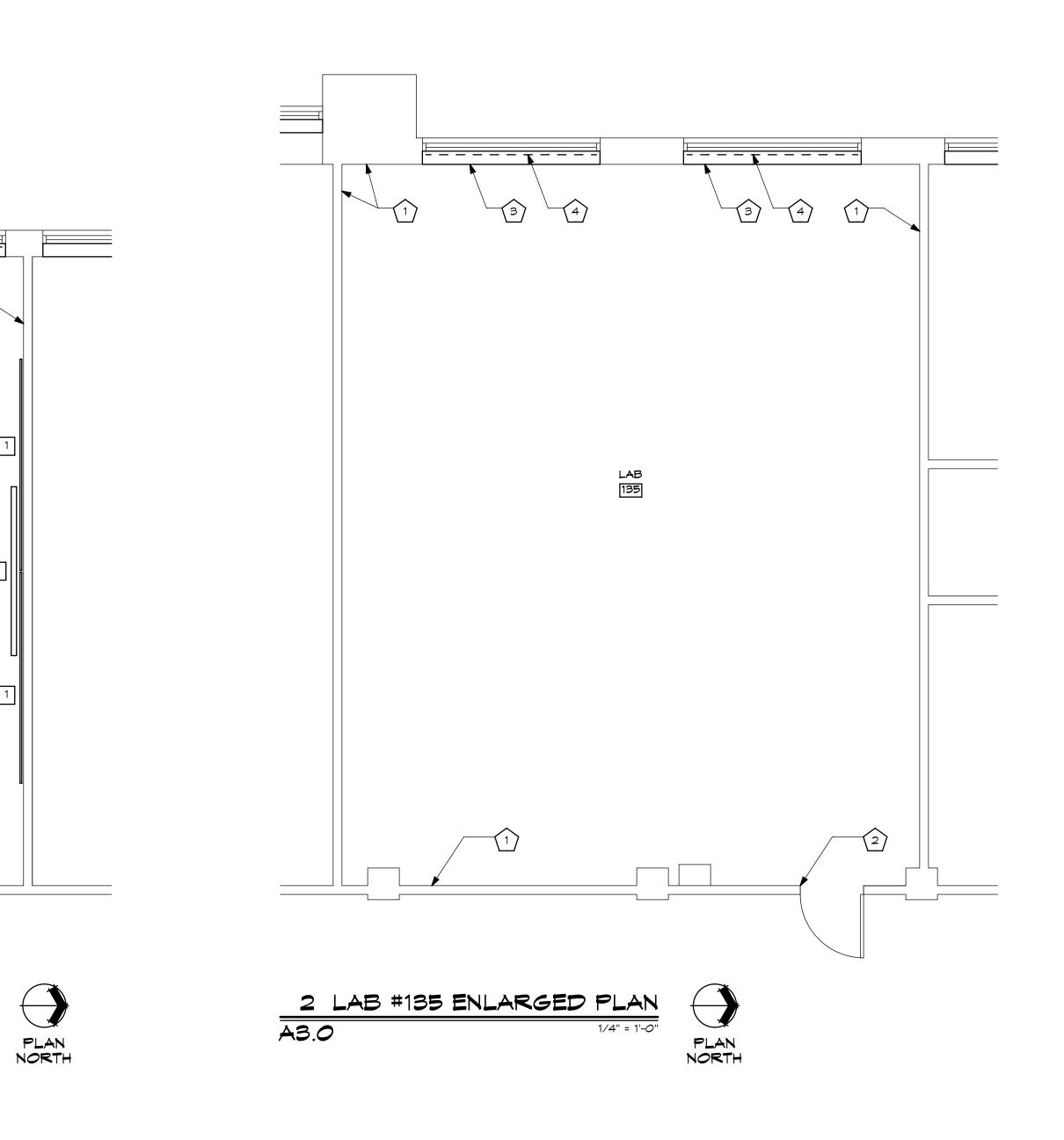
JENSEN•HAYES•SHROPSHIRE
ARCHITECTS, P.A.

CLASSROOM REMODEL

PW #21-225 - ISU LIBERAL ARTS, BLDG #

REVISIONS:







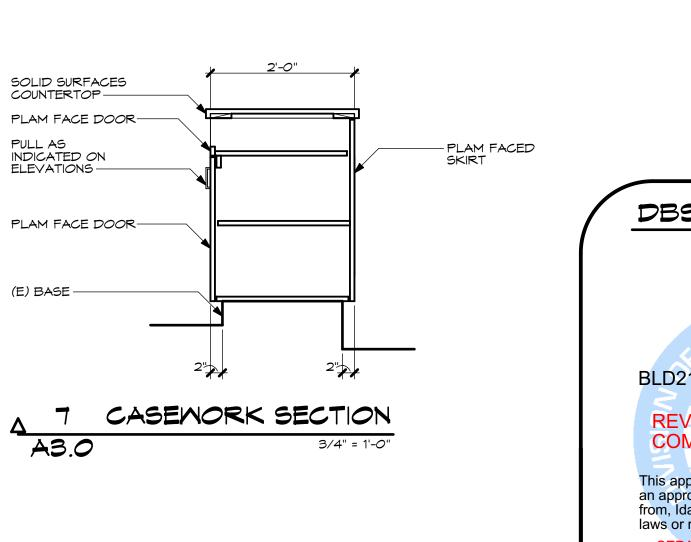
A. ALL (E) WINDOWS TO BE CAULKED AND SEALED (INTERIOR AND EXTERIOR)

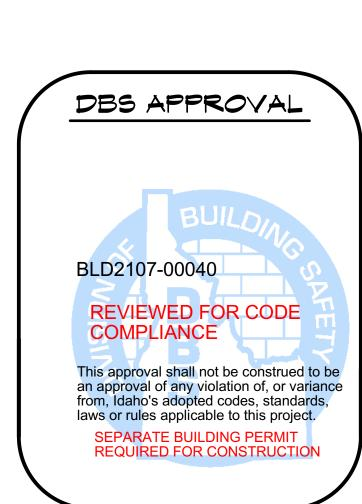
KEYED NOTES: (THIS SHEET ONLY)


- (E) WALLS TO BE REPAINTED
- (E) DOOR FRAME TO BE REPAINTED
- NEW SOLID SURFACE WINDOW SILL AT (E) WINDOW SEE WINDOW SILL SCHEDULE (A5.0)
- NEW MINDOW SHADE AT (E) MINDOW SEE MINDOW SHADE SCHEDULE (A5.0) AND DETAIL 1/A5.0
- (E) MARKERBOARD TO REMAIN

KEY FOR VISUAL DISPLAY BOARDS

- 1 MARKERBOARD 10'X4'
- 2 BRACKET-MOUNTED PROJECTION SCREEN
- 3 TACKBOARD 6'X4'







AR - 986832

SCOTT R. LLOYD STATE OF IDAHO

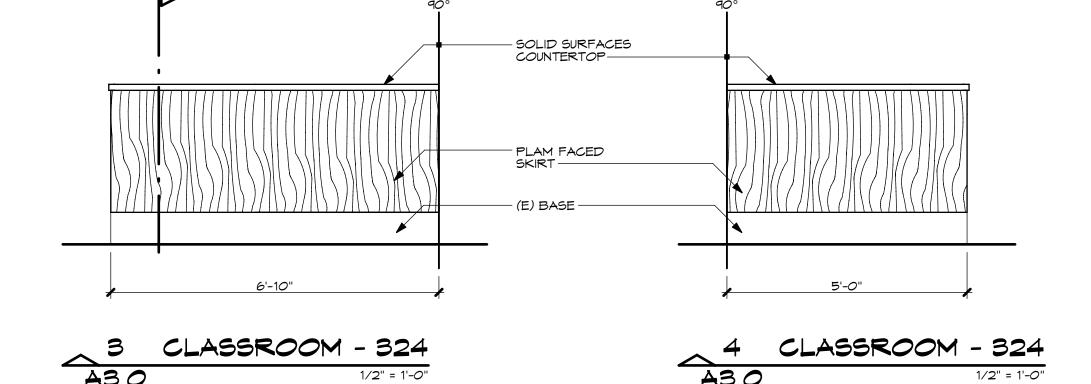
CLASSROOM REMODEL W #21-225 - ISU LIBERAL ARTS, BLDG

A3.0 JOB NO.

FILE NAME: 2029_Liberal Arts_R14 UPDATE: 2021. 07. 16.

DRAWN BY: IH

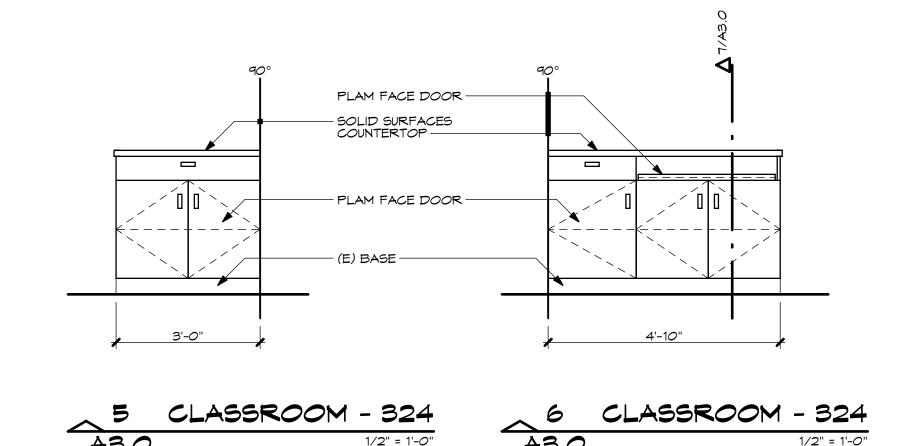
2029

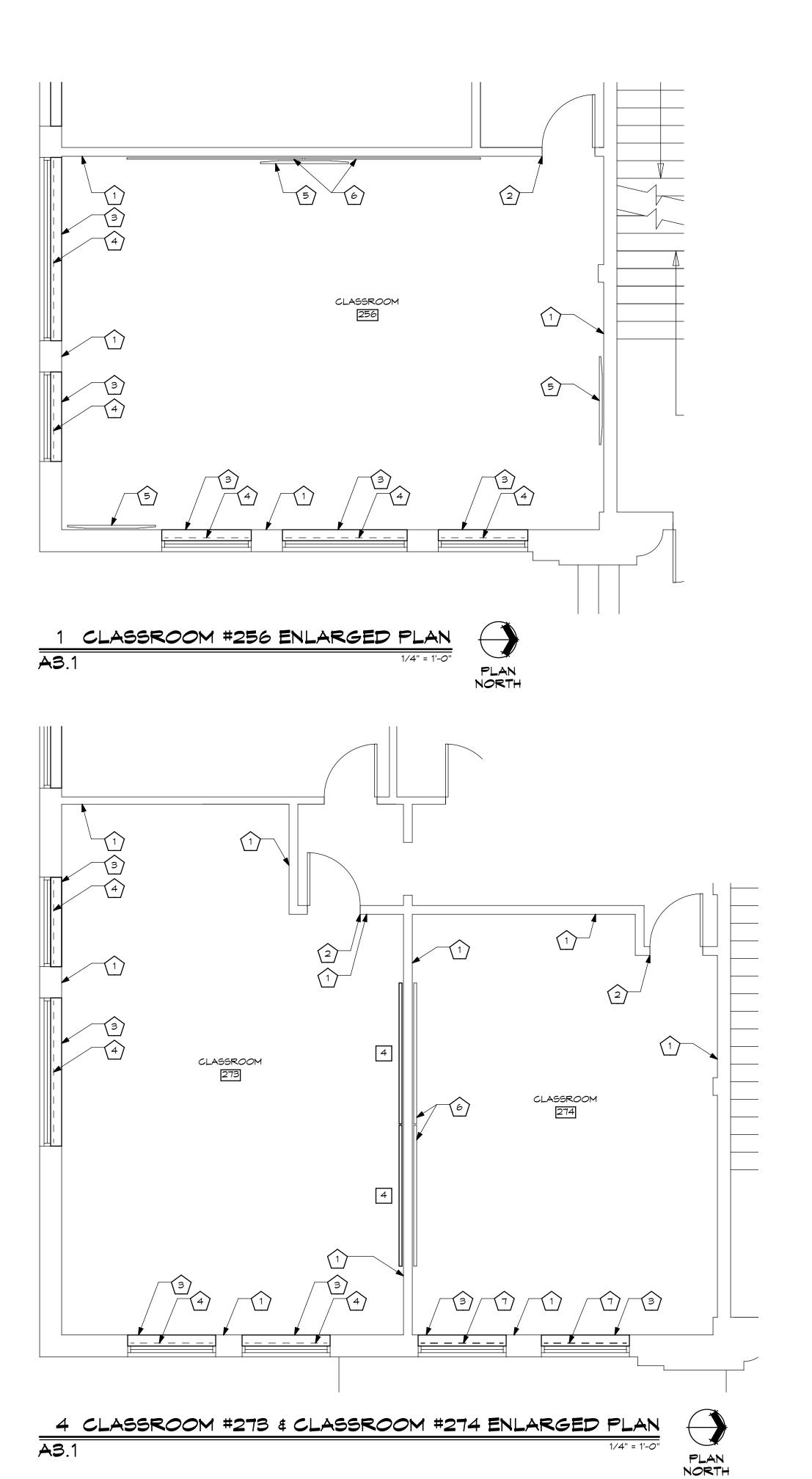


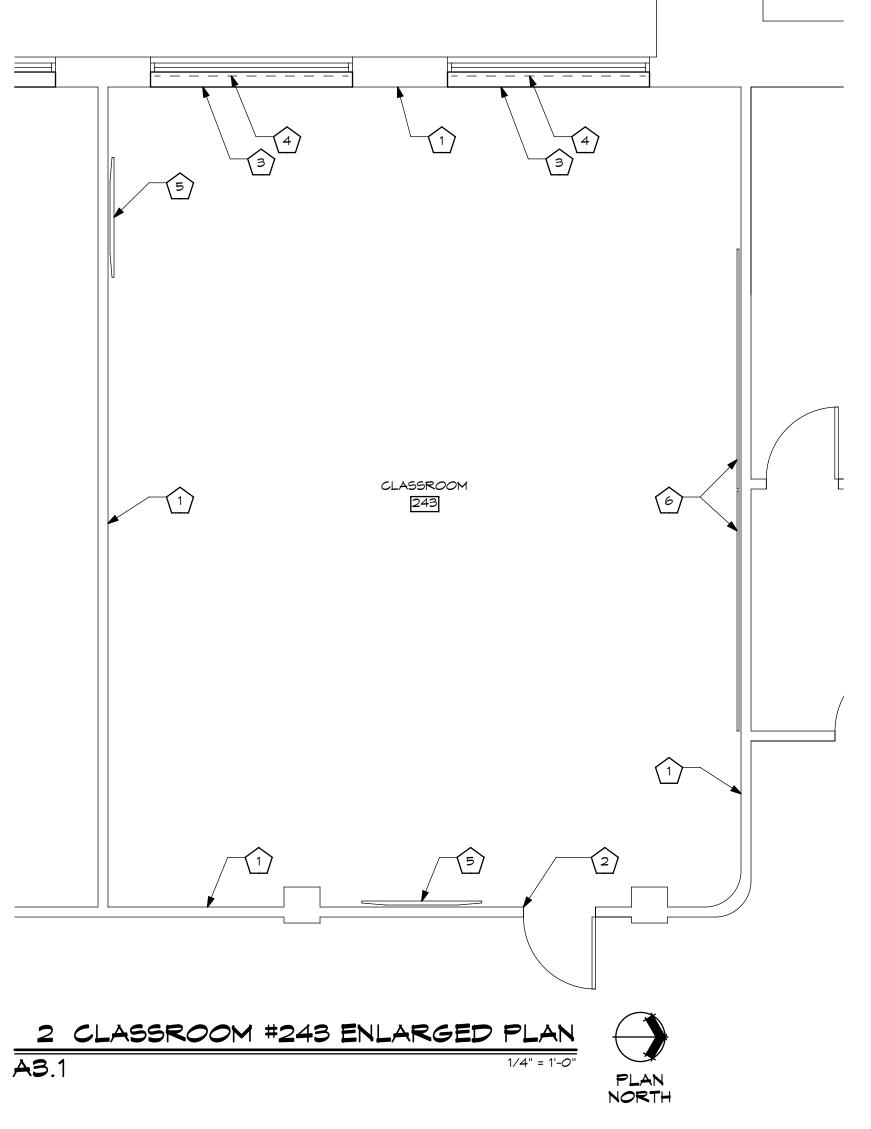
CLASSROOM

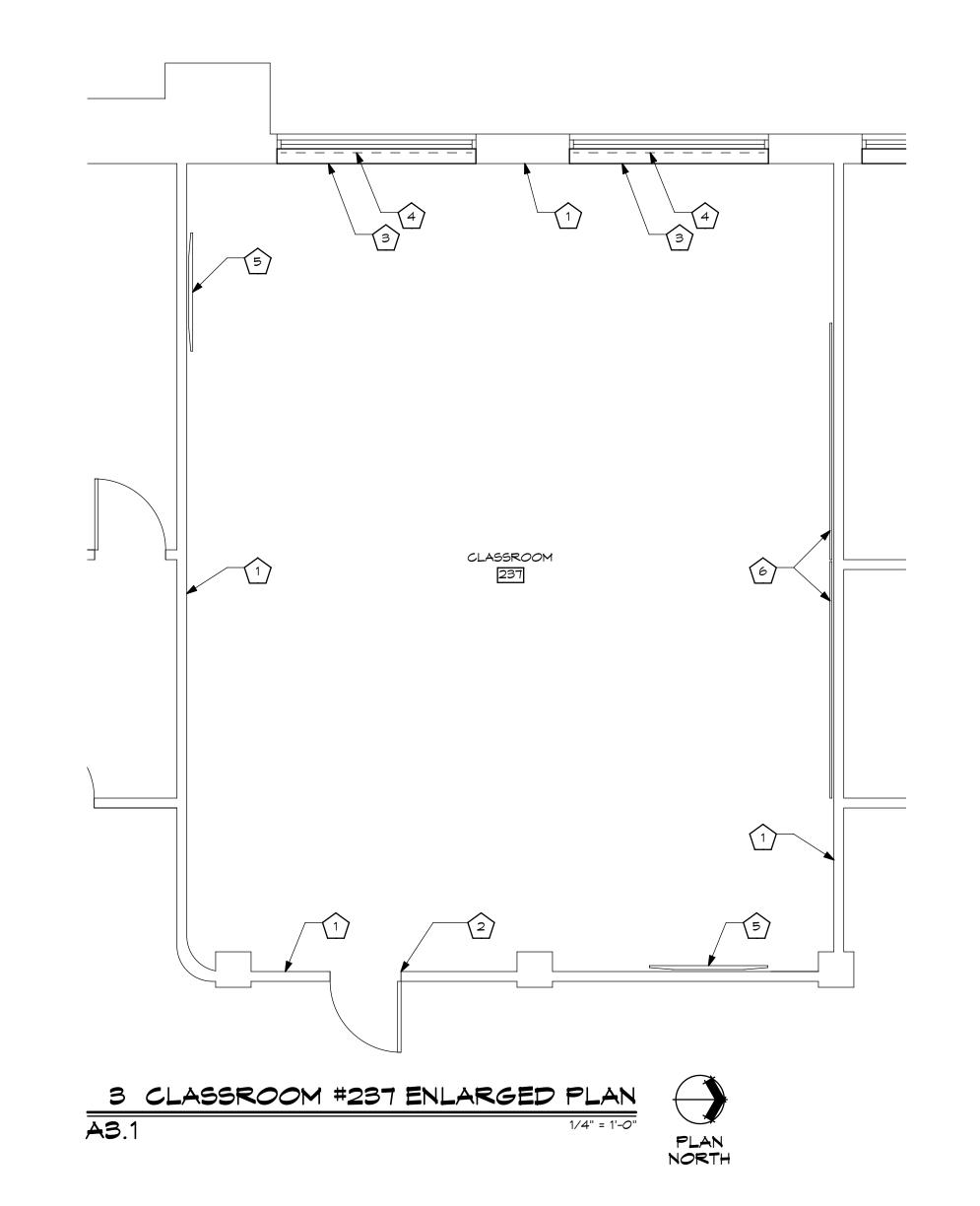
1 CLASSROOM #151 ENLARGED PLAN

A3.0









GENERAL NOTES: (THIS SHEET ONLY)

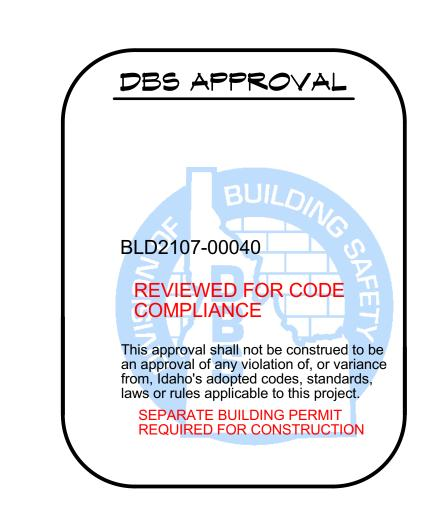
A. ALL (E) WINDOWS TO BE CAULKED AND SEALED (INTERIOR AND EXTERIOR)

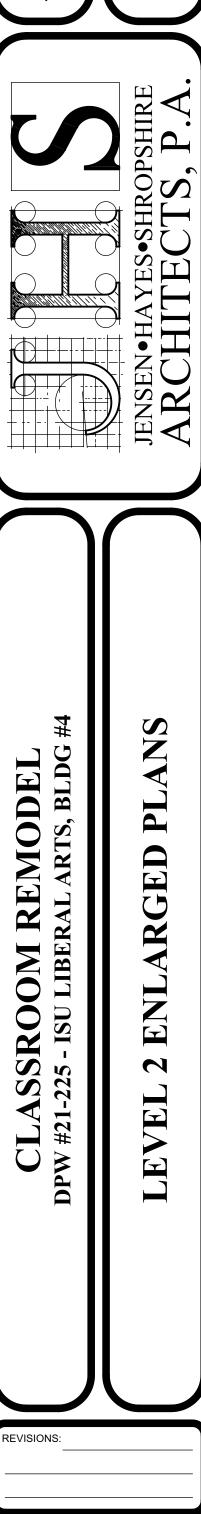
KEYED NOTES: (THIS SHEET ONLY)

- (1) (E) WALLS TO BE REPAINTED
- (E) DOOR FRAME TO BE REPAINTED
- NEW SOLID SURFACE WINDOW SILL AT (E) WINDOW SEE WINDOW SILL SCHEDULE (A5.0)
- (E) WINDOW SHADES TO REMAIN
- (E) TV TO REMAIN
- 6 (E) MARKERBOARD TO REMAIN
- NEW MINDOW SHADE AT (E) MINDOW SEE MINDOW SHADE SCHEDULE (A5.0) AND DETAIL 1/A5.0

KEY FOR VISUAL DISPLAY BOARDS

- 1 MARKERBOARD 10'X4'
- 2 BRACKET-MOUNTED PROJECTION SCREEN
- 3 TACKBOARD 6'x4'
- 4 MARKERBOARD 8'x4'





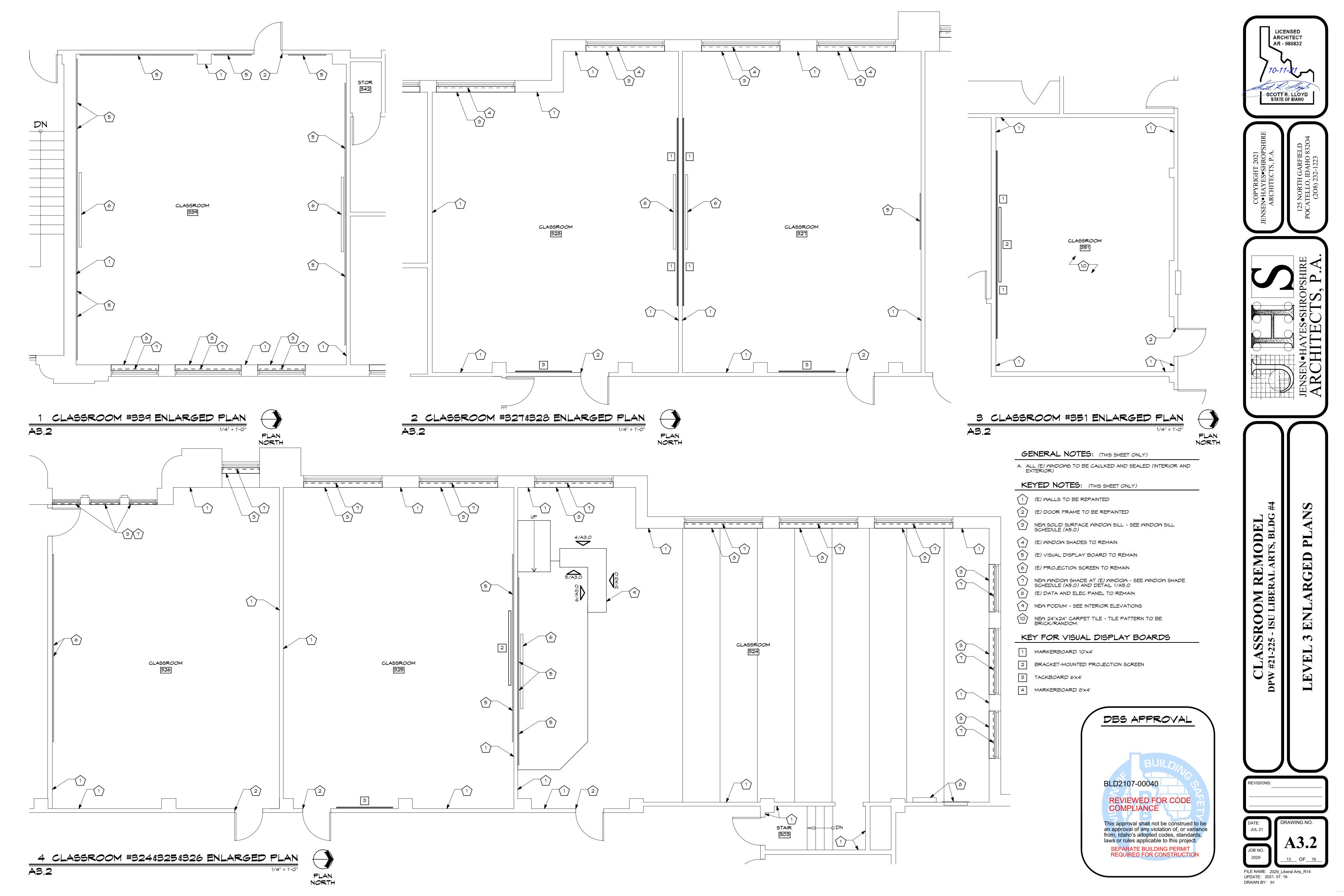
JOB NO. 2029

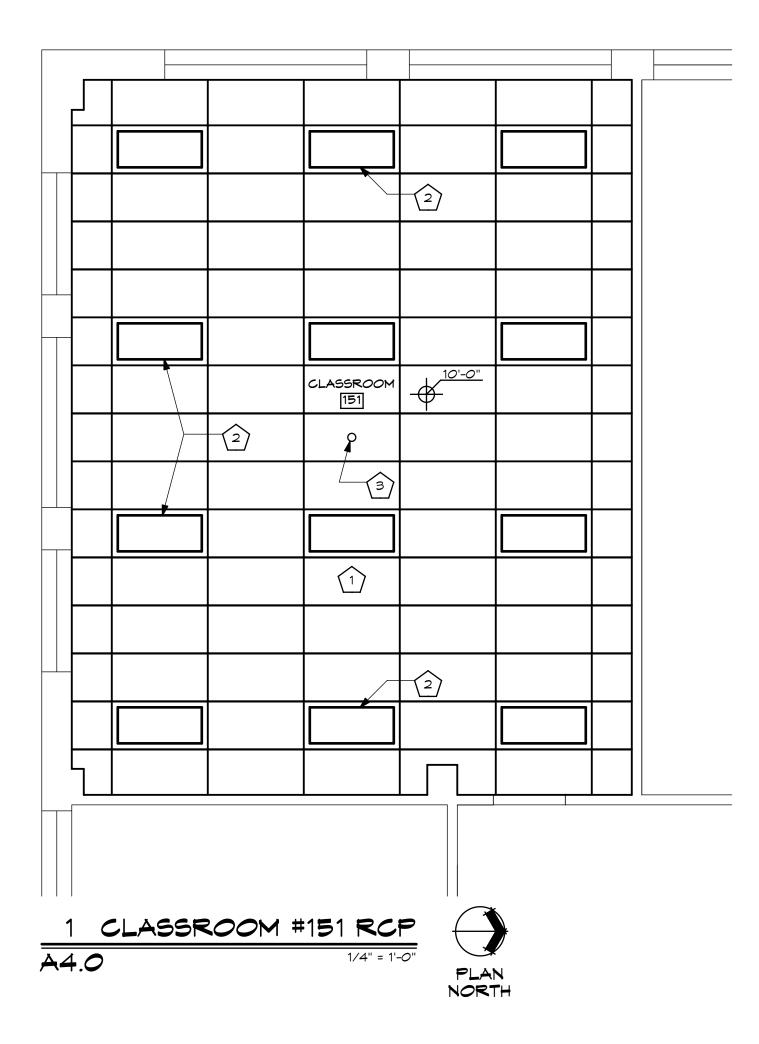
FILE NAME: 2029_Liberal Arts_R14

UPDATE: 2021. 07. 16. DRAWN BY: IH

LICENSED ARCHITECT AR - 986832

SCOTT R. LLOYD STATE OF IDAHO





GENERAL NOTES: (THIS SHEET ONLY)

A. REFER TO ELEC. FOR LIGHT FIXTURES

KEYED NOTES: (THIS SHEET ONLY)

1) NEW LAY-IN ACT SYSTEM

2 NEW LAY-IN LIGHT FIXTURE - REF. ELEC.

NEW DATA MOUNTING POLE - SECURED TO UNDERSIDE OF FLOOR/ ROOF DECK ABOVE. PROVIDE POWER AND DATA TO MOUNTING LOCATION - SEE DETAIL 5/A5.0

NEW 24"X24" LAY-IN MECH DIFFUSER SIMILAR IN TYPE AND SIZE OF EXISTING DIFFUSER (MHITE) - CONTRACTOR SHALL CONNECT TO EXISTING DUCTMORK AT EXISTING LOCATION

CEILING SYMBOLS LEGEND: (THIS SHEET ONLY)

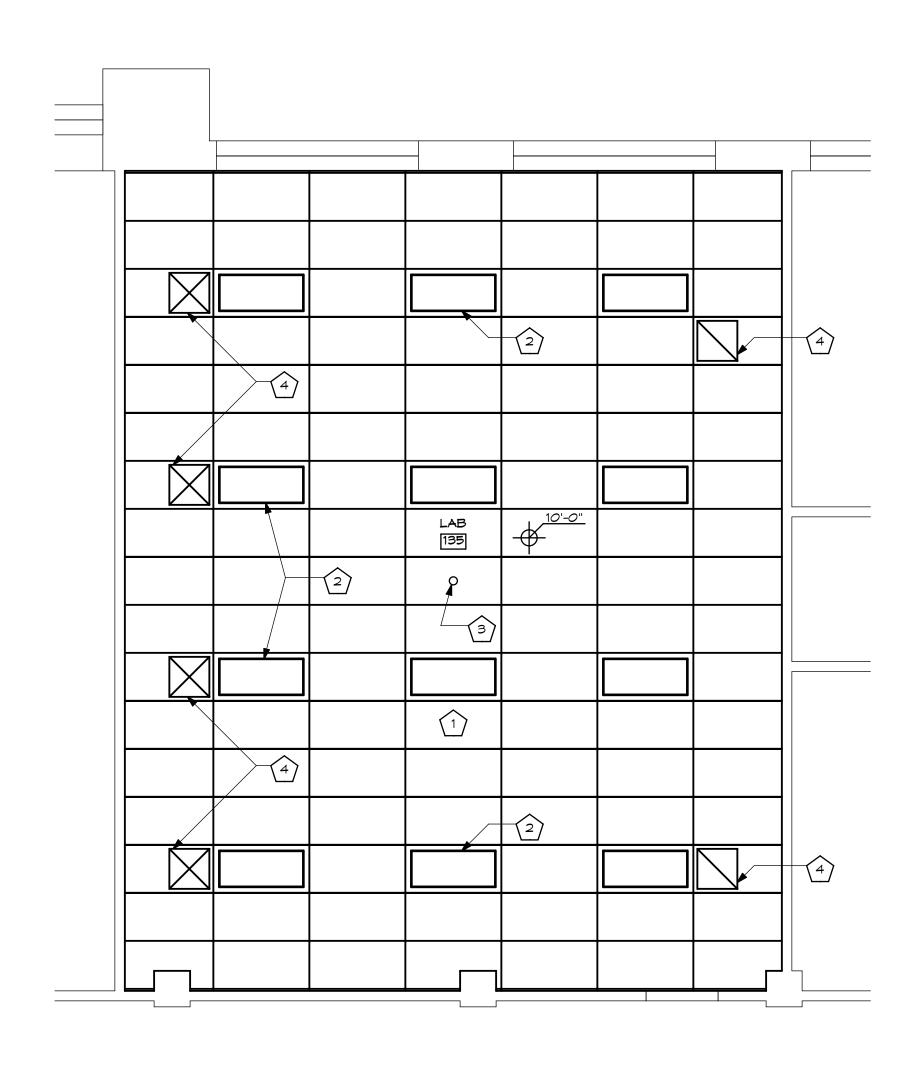
(N) 2x4 LAY-IN SUSPENDED CEILING SYSTEM

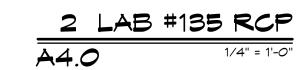
(N) 2x4 LAY-IN LIGHT FIXTURE

(N) SUPPLY AIR GRILLE

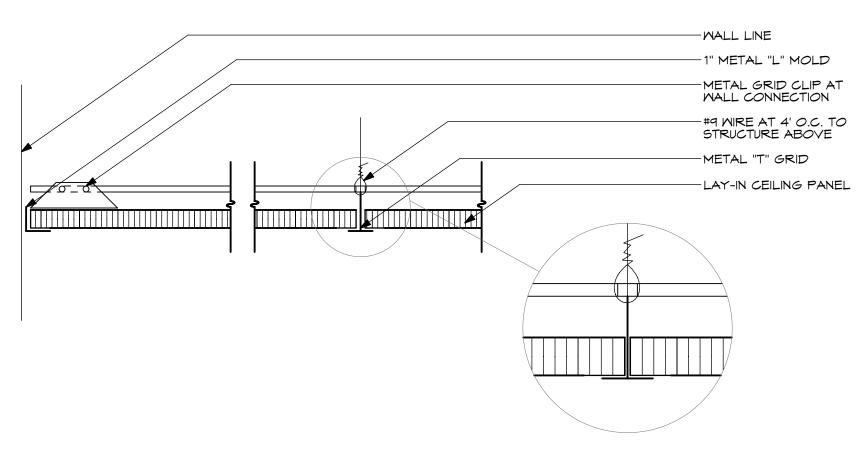
(N) RETURN AIR GRILLE

(N) MOUNTING POLE

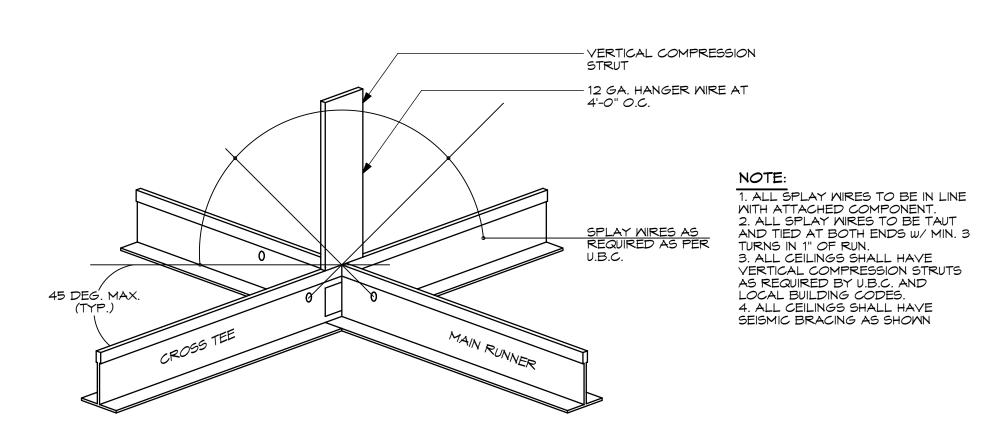




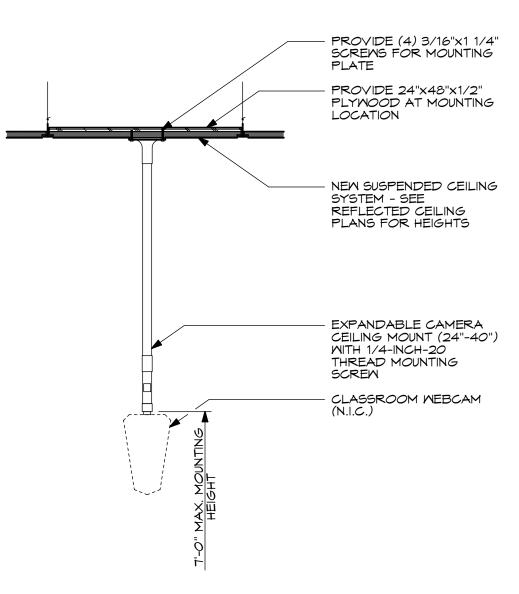




3 LAY-IN CEILING WELL DETAIL 4.0

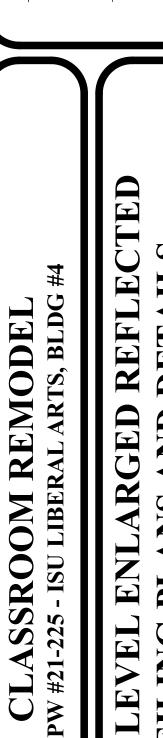


4 SEISMIC CEILING DETAIL
A4.0



5 CEILING MOUNTED POLE DETAIL
A4.0



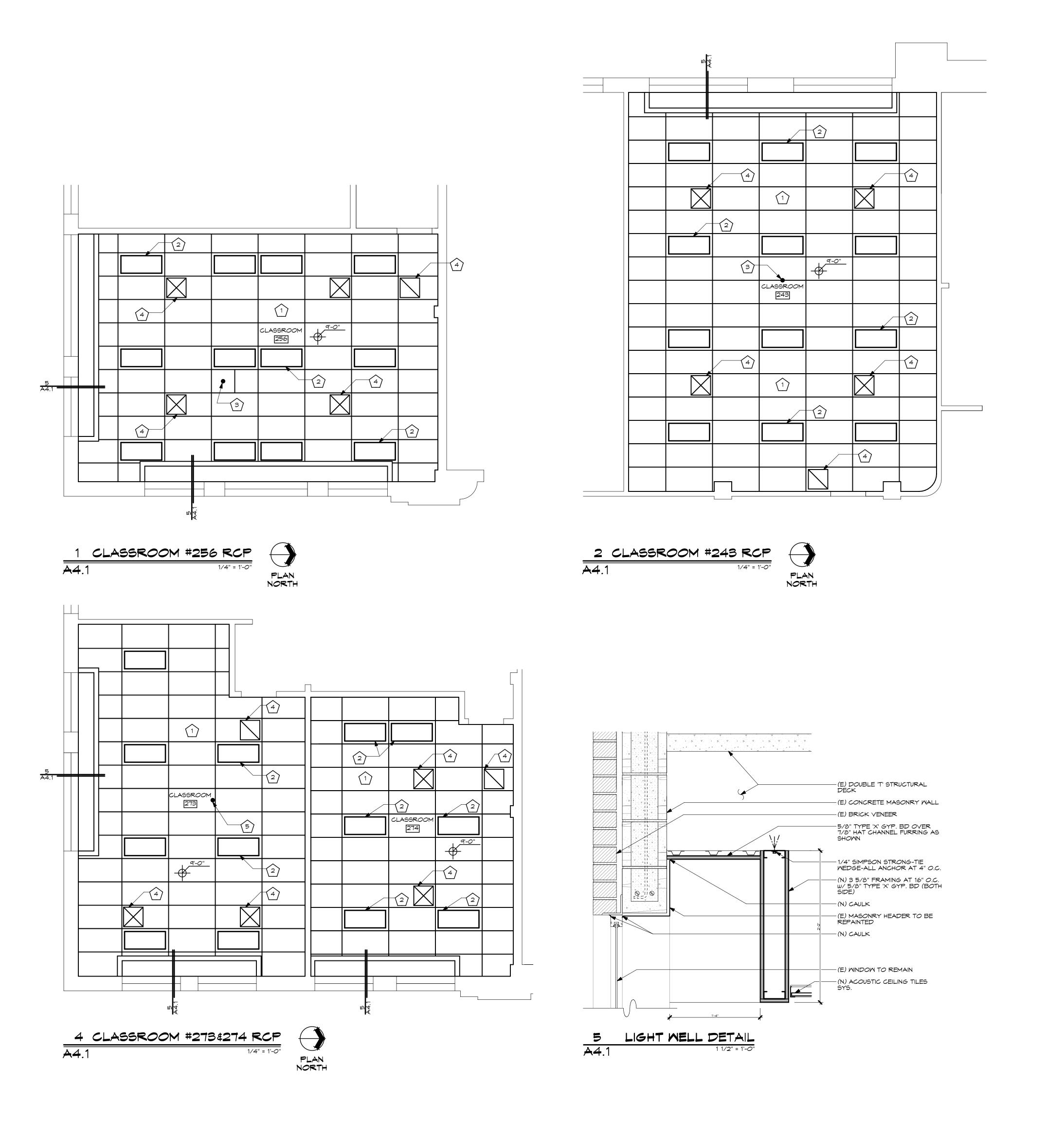


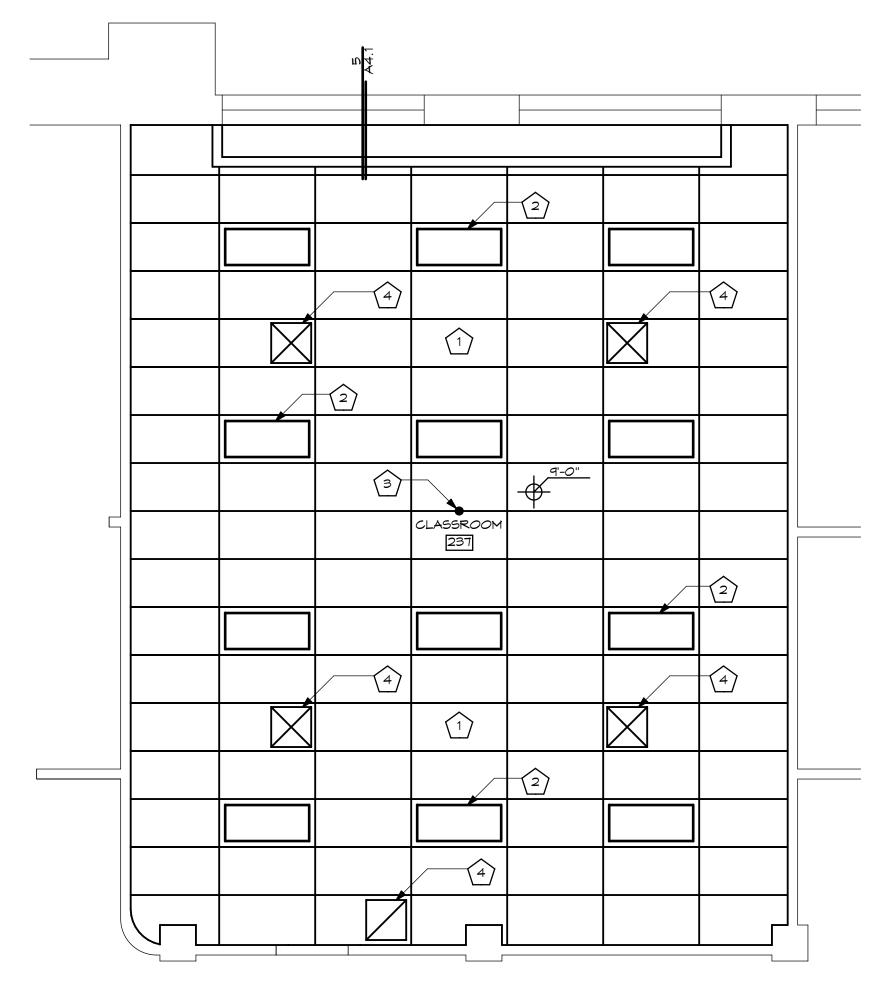
LICENSED ARCHITECT AR - 986832

SCOTT R. LLÓYD

STATE OF IDAHO

DRAWN BY: IH









A. REFER TO ELEC. FOR LIGHT FIXTURES

KEYED NOTES: (THIS SHEET ONLY)

1) NEW LAY-IN ACT SYSTEM

2 NEW LAY-IN LIGHT FIXTURE - REF. ELEC.

(E) MOUNTING POLE AND CLASSROOM CAMERA TO BE REINSTALLED IN CEILING AS SHOWN - SEE DETAIL 5/A5.0

NEW 24"X24" LAY-IN MECH DIFFUSER SIMILAR IN TYPE AND SIZE OF EXISTING DIFFUSER (WHITE) - CONTRACTOR SHALL CONNECT TO EXISTING DUCTWORK AT EXISTING LOCATION

NEW DATA MOUNTING POLE - SECURED TO UNDERSIDE OF FLOOR/ ROOF DECK ABOVE. PROVIDE POWER AND DATA TO MOUNTING LOCATION

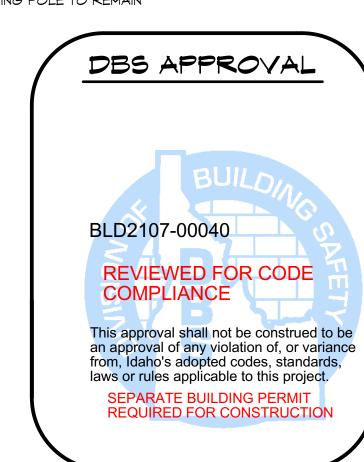
CEILING SYMBOLS LEGEND: (THIS SHEET ONLY)

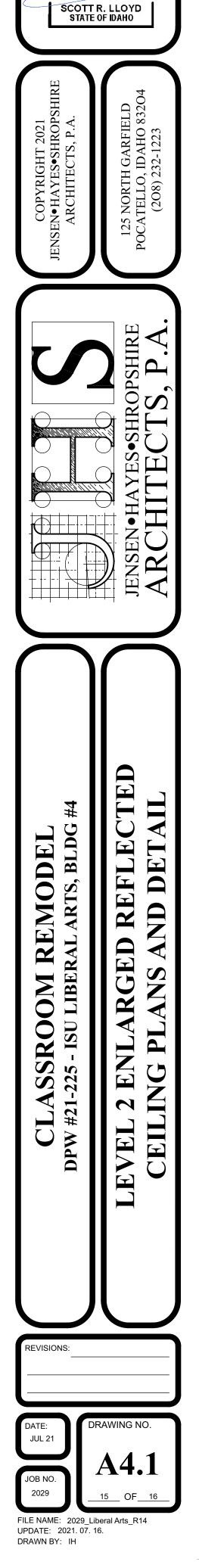
(N) 2x4 LAY-IN SUSPENDED CEILING SYSTEM

(N) 2x4 LAY-IN LIGHT FIXTURE


(N) SUPPLY AIR GRILLE
(N) RETURN AIR GRILLE

(E) MOUNTING POLE TO REMAIN





LICENSED ARCHITECT AR - 986832



		MINI	DOM SI	LL SCH	EDULE							
LEVEL 1												
ROOM				MINDO	POW SIZES							
	-	-	-	4'-0"x5'-6"	5'-0"x5'-6"	7'-0"x5'-6"	8'-5"x5'-6"	10'-5"x5'-6				
	I	1	B <i>i</i>	ASE BID	ı	ı	ı					
LAB 135							2					
MEN 136				1								
WOMEN 138				1	_		_					
CLASSROOM 151					2	1	2					
CONFERENCE 152					1			1				
OFFICE 155					_			1				
OFFICE 156					2							
OFFICE 157						1						
OFFICE 158					1							
	Γ	1	ALT!	ERNATE #1		Т	,					
GRAPHICS LAYOUT 109					1		1					
OFFICE 116					1							
OFFICE 117					1							
CONFERENCE 118						1	1					
OFFICE 123					1							
OFFICE 124		ļ				1						
OFFICE 125					1		1					
OFFICE 126							1					
OFFICE 127							1					
OFFICE 128A							1					
RESEARCH LAB 139							1					
RESEARCH LAB 140							1					
PHOTO 141							1					
STUDIO MOUNT PRESS 150							1					
OFFICE 160A					1							
OFFICE 160B						1						
EQUIPMENT 161					1		2					
HALL 169								1				
STORAGE 171			†				1					
							l '					
LEVEL 2					1 M SIZES		1					
	2'-8"×4'-3"	3'-0"×6'-10"	3'-3"×6'-10"	4'-0"x6'-10"		7'-0"×6'-10"		10'-5"×6'-10				
NEMS ROOM 175 LEVEL 2 ROOM OFFICE 207B	2'-8"×4'-3"	3'-0"x6'-10"	L		N SIZES	7'-0"×6'-10"	1	10'-5"x6'-10				
LEVEL 2 ROOM	2'-8"×4'-3"	3'-0"x6'-10"	L	4'-0"x6'-10"	M SIZES 5'-0"x6'-10"	7'-0"×6'-10"	1	10'-5"x6'-10				
LEVEL 2 ROOM OFFICE 207B	2'-8"×4'-3"	3'-0"x6'-10"	L	4'-0"x6'-10"	N SIZES 5'-0"x6'-10"	7'-0"×6'-10"	1	10'-5"x6'-10				
ROOM OFFICE 207B OFFICE 207C	2'-8"×4'-3"	3'-0"x6'-10"	L	4'-0"x6'-10"	N SIZES 5'-0"x6'-10"	7'-0"x6'-10"	1	10'-5"x6'-10				
POOM OFFICE 207B OFFICE 207C OFFICE 207D	2'-8"×4'-3"	3'-0"×6'-10"	L	4'-0"x6'-10"	N SIZES 5'-0"x6'-10"	7'-0"×6'-10"	1 8'-5"x6'-10"	10'-5"x6'-10				
DEVEL 2 ROOM OFFICE 207B OFFICE 207C OFFICE 207D OFFICE 207E	2'-8"×4'-3"	3'-0"x6'-10"	L	4'-0"x6'-10"	N SIZES 5'-0"x6'-10" 1 1 2	7'-0"×6'-10"	1 8'-5"x6'-10"	10'-5"×6'-10				
ROOM OFFICE 207B OFFICE 207C OFFICE 207D OFFICE 207E OFFICE 207F OFFICE 212	2'-8"x4'-3"	3'-0"x6'-10"	L	4'-0"x6'-10"	N SIZES 5'-0"×6'-10" 1 1 2	7'-0"x6'-10"	1 8'-5"x6'-10"	10'-5"x6'-10				
ROOM OFFICE 207B OFFICE 207C OFFICE 207D OFFICE 207E OFFICE 207F OFFICE 212 OFFICE 217	2'-8"×4'-3"	3'-0"x6'-10"	L	4'-0"x6'-10"	N SIZES 5'-0"×6'-10" 1 1 2 1 1	7'-0"x6'-10"	1 8'-5"x6'-10"	10'-5"x6'-10				
ROOM OFFICE 207B OFFICE 207C OFFICE 207D OFFICE 207E OFFICE 207F OFFICE 212 OFFICE 217 OFFICE 220	2'-8"×4'-3"	3'-0"x6'-10"	L	4'-0"x6'-10"	N SIZES 5'-0"×6'-10" 1 1 2 1 1		1 8'-5"x6'-10"	10'-5"×6'-10				
ROOM OFFICE 207B OFFICE 207C OFFICE 207D OFFICE 207F OFFICE 212 OFFICE 217 OFFICE 220 OFFICE 225	2'-8"x4'-3"	3'-0"x6'-10"	L	4'-0"x6'-10"	N SIZES 5'-0"×6'-10" 1 1 2 1 1		1 8'-5"x6'-10"	10'-5"x6'-10				
ROOM OFFICE 207B OFFICE 207C OFFICE 207D OFFICE 207E OFFICE 207F OFFICE 212 OFFICE 217 OFFICE 220 OFFICE 225 OFFICE 226	2'-8"×4'-3"	3'-0"x6'-10"	L	4'-0"x6'-10"	N SIZES 5'-0"×6'-10" 1 1 2 1 1 1 1		1 8'-5"x6'-10"	10'-5"x6'-10				
ROOM OFFICE 207B OFFICE 207C OFFICE 207C OFFICE 207E OFFICE 207F OFFICE 212 OFFICE 217 OFFICE 220 OFFICE 225 OFFICE 226 OFFICE 229	2'-8"×4'-3"	3'-0"x6'-10"	L	4'-0"x6'-10"	N SIZES 5'-0"×6'-10" 1 1 2 1 1 1 1	1	1 8'-5"x6'-10"	10'-5"×6'-10				
ROOM OFFICE 207B OFFICE 207C OFFICE 207D OFFICE 207E OFFICE 207F OFFICE 212 OFFICE 217 OFFICE 220 OFFICE 225 OFFICE 226 OFFICE 232	2'-8"×4'-3"	3'-0"x6'-10"	L	4'-0"x6'-10"	1 1 2 1 1 1 1	1	1 8'-5"x6'-10" 1	10'-5"x6'-10				
ROOM OFFICE 207B OFFICE 207C OFFICE 207D OFFICE 207E OFFICE 207F OFFICE 212 OFFICE 217 OFFICE 220 OFFICE 225 OFFICE 226 OFFICE 232 OFFICE 233	2'-8"×4'-3"	3'-0"x6'-10"	L	4'-0"x6'-10"	1 1 2 1 1 1 1	1	1 8'-5"×6'-10" 1 1 1 1	10'-5"x6'-10				
DEVEL 2 ROOM OFFICE 207B OFFICE 207C OFFICE 207D OFFICE 207E OFFICE 212 OFFICE 212 OFFICE 217 OFFICE 220 OFFICE 225 OFFICE 226 OFFICE 232 OFFICE 233 OFFICE 234	2'-8"×4'-3"	3'-0"x6'-10"	L	4'-0"x6'-10"	1 1 2 1 1 1 1	1	1 8'-5"x6'-10" 1 1 1 1 1 1	10'-5"×6'-10				
ROOM OFFICE 207B OFFICE 207C OFFICE 207D OFFICE 207E OFFICE 207F OFFICE 212 OFFICE 217 OFFICE 220 OFFICE 225 OFFICE 226 OFFICE 232 OFFICE 233 OFFICE 234 OFFICE 236	2'-8"x4'-3"	3'-0"x6'-10"	L	4'-0"x6'-10"	1 1 2 1 1 1 1	1	1 8'-5"×6'-10" 1 1 1 1 1 1 1	10'-5"x6'-10				
DEVEL 2 ROOM OFFICE 207B OFFICE 207C OFFICE 207D OFFICE 207E OFFICE 212 OFFICE 217 OFFICE 217 OFFICE 225 OFFICE 225 OFFICE 226 OFFICE 232 OFFICE 233 OFFICE 234 OFFICE 236 CLASSROOM 237	2'-8"×4'-3"	3'-0"x6'-10"	L	4'-0"x6'-10"	1 1 2 1 1 1 1	1	1 8'-5"×6'-10" 1 1 1 1 1 2	10'-5"x6'-10				
DEVEL 2 ROOM OFFICE 207B OFFICE 207C OFFICE 207D OFFICE 207E OFFICE 212 OFFICE 217 OFFICE 217 OFFICE 225 OFFICE 226 OFFICE 229 OFFICE 232 OFFICE 233 OFFICE 234 OFFICE 236 CLASSROOM 243	2'-8"×4'-3"	3'-0"x6'-10"	L	4'-0"x6'-10"	1 1 2 1 1 1 1	1	1 8'-5"x6'-10" 1 1 1 1 1 2 2	10'-5"x6'-10				
DEVEL 2 ROOM OFFICE 207B OFFICE 207C OFFICE 207D OFFICE 207E OFFICE 212 OFFICE 212 OFFICE 217 OFFICE 220 OFFICE 225 OFFICE 226 OFFICE 232 OFFICE 233 OFFICE 234 OFFICE 234 OFFICE 236 CLASSROOM 243 STUDY ROOM 244	2'-8"x4'-3"	3'-0"x6'-10"	L	4'-0"x6'-10"	1 1 2 1 1 1 1	1	1 8'-5"x6'-10" 1 1 1 1 1 2 2 1	10'-5"x6'-10				
ROOM OFFICE 207B OFFICE 207C OFFICE 207D OFFICE 207E OFFICE 207F OFFICE 212 OFFICE 217 OFFICE 220 OFFICE 225 OFFICE 226 OFFICE 232 OFFICE 233 OFFICE 234 OFFICE 234 OFFICE 236 CLASSROOM 243 STUDY ROOM 244 OFFICE 247	2'-8"×4'-3"	3'-0"x6'-10"	L	4'-0"x6'-10"	1 1 2 1 1 1 1	1	1 8'-5"×6'-10" 1 1 1 1 1 2 2 1 1	10'-5"x6'-10				
DEVEL 2 ROOM OFFICE 207B OFFICE 207C OFFICE 207D OFFICE 207E OFFICE 212 OFFICE 217 OFFICE 220 OFFICE 225 OFFICE 225 OFFICE 226 OFFICE 232 OFFICE 233 OFFICE 234 OFFICE 234 OFFICE 236 CLASSROOM 243 STUDY ROOM 244 OFFICE 247 OFFICE 249	2'-8"×4'-3"	3'-0"x6'-10"	L	4'-0"x6'-10"	1 1 2 1 1 1 1 1 1 1 1 1 1 1 1 1 1 1 1 1	1	1 8'-5"x6'-10" 1 1 1 1 1 2 2 1 1 1 1	10'-5"x6'-10				
ROOM OFFICE 207B OFFICE 207C OFFICE 207D OFFICE 207F OFFICE 212 OFFICE 217 OFFICE 217 OFFICE 225 OFFICE 226 OFFICE 232 OFFICE 232 OFFICE 233 OFFICE 234 OFFICE 234 OFFICE 236 CLASSROOM 237 CLASSROOM 243 STUDY ROOM 244 OFFICE 247 OFFICE 249 OFFICE 249	2'-8"x4'-3"	3'-0"x6'-10"	L	4'-0"x6'-10"	1 1 2 1 1 1 1	1	1 8'-5"×6'-10" 1 1 1 1 1 2 2 1 1	10'-5"x6'-10				
ROOM OFFICE 207B OFFICE 207C OFFICE 207D OFFICE 207E OFFICE 212 OFFICE 212 OFFICE 217 OFFICE 220 OFFICE 225 OFFICE 226 OFFICE 232 OFFICE 233 OFFICE 234 OFFICE 234 OFFICE 236 CLASSROOM 243 STUDY ROOM 244 OFFICE 247 OFFICE 249 OFFICE 250 OFFICE 250 OFFICE 250	2'-8"x4'-3"	3'-0"x6'-10"	L	4'-0"x6'-10"	1 1 2 1 1 1 1 1 1 1 1 1 1 1 1 1 1 1 1 1	1	1 8'-5"x6'-10" 1 1 1 1 1 2 2 1 1 1 1	10'-5"x6'-10				
ROOM OFFICE 207B OFFICE 207C OFFICE 207D OFFICE 207F OFFICE 212 OFFICE 217 OFFICE 220 OFFICE 225 OFFICE 226 OFFICE 232 OFFICE 233 OFFICE 234 OFFICE 236 CLASSROOM 237 CLASSROOM 243 STUDY ROOM 244 OFFICE 247 OFFICE 250 OFFICE 250 OFFICE 251	2'-8"×4'-3"	3'-0"x6'-10"	L	4'-0"x6'-10"	1 1 2 1 1 1 1 1 1 1 1 1 1 1 1 1 1 1 1 1	1	1 8'-5"x6'-10" 1 1 1 1 1 2 2 1 1 1 1					
ROOM OFFICE 207B OFFICE 207C OFFICE 207E OFFICE 207F OFFICE 212 OFFICE 217 OFFICE 217 OFFICE 220 OFFICE 225 OFFICE 225 OFFICE 232 OFFICE 233 OFFICE 234 OFFICE 234 OFFICE 236 CLASSROOM 243 STUDY ROOM 244 OFFICE 247 OFFICE 250 OFFICE 250 OFFICE 250 OFFICE 251	2'-8"x4'-3"	3'-0"x6'-10"	L	4'-0"x6'-10"	1 1 2 1 1 1 1 1 1 1 1 1 1 1 1 1 1 1 1 1	1	1 8'-5"x6'-10" 1 1 1 1 1 2 2 1 1 1 1	10'-5"x6'-10				
ROOM OFFICE 207B OFFICE 207C OFFICE 207D OFFICE 207F OFFICE 212 OFFICE 212 OFFICE 217 OFFICE 220 OFFICE 225 OFFICE 226 OFFICE 232 OFFICE 233 OFFICE 234 OFFICE 234 OFFICE 236 CLASSROOM 243 STUDY ROOM 244 OFFICE 247 OFFICE 250 OFFICE 250 OFFICE 251 OFFICE 252 OFFICE 253 COFFICE 253 CONFERENCE 255	2'-8"×4'-3"	3'-0"x6'-10"	L	4'-0"x6'-10"	1 1 1 1 1 1 1 1 1 1 1 1 1 1 1 1 1 1 1	1	1 8'-5"x6'-10" 1 1 1 1 1 2 2 1 1 1 1	1				
ROOM OFFICE 207B OFFICE 207C OFFICE 207D OFFICE 207F OFFICE 212 OFFICE 217 OFFICE 217 OFFICE 225 OFFICE 226 OFFICE 232 OFFICE 233 OFFICE 233 OFFICE 234 OFFICE 236 CLASSROOM 237 CLASSROOM 243 STUDY ROOM 244 OFFICE 247 OFFICE 250 OFFICE 251 OFFICE 252 OFFICE 255 CFICE 253 CONFERENCE 255 CLASSROOM 256	2'-8"×4'-3"	3'-0"x6'-10"	L	4'-0"x6'-10"	1 1 1 1 1 1 1 1 1 1 3	1	1 8'-5"x6'-10" 1 1 1 1 1 2 2 1 1 1 1					
ROOM OFFICE 207B OFFICE 207C OFFICE 207E OFFICE 207F OFFICE 212 OFFICE 217 OFFICE 217 OFFICE 220 OFFICE 225 OFFICE 225 OFFICE 232 OFFICE 232 OFFICE 233 OFFICE 234 OFFICE 236 CLASSROOM 237 CLASSROOM 243 STUDY ROOM 244 OFFICE 247 OFFICE 250 OFFICE 251 OFFICE 252 OFFICE 253 CONFERENCE 255 CLASSROOM 256	2'-8"x4'-3"	3'-0"x6'-10"	L	4'-0"x6'-10"	1 1 1 1 1 1 1 1 1 1 1 1 1 1 1 1 1 1 1	1	1 8'-5"x6'-10" 1 1 1 1 1 2 2 1 1 1 1	1				
ROOM OFFICE 207B OFFICE 207C OFFICE 207D OFFICE 207F OFFICE 212 OFFICE 217 OFFICE 220 OFFICE 225 OFFICE 226 OFFICE 232 OFFICE 233 OFFICE 234 OFFICE 234 OFFICE 236 CLASSROOM 243 STUDY ROOM 244 OFFICE 247 OFFICE 250 OFFICE 251 OFFICE 255 CFFICE 253 CONFERENCE 255 CLASSROOM 256 OFFICE 258C OFFICE 258D	2'-8"x4'-3"	3'-0"x6'-10"	L	4'-0"x6'-10"	1 1 1 1 1 1 1 1 3 1 1 3 1 1 1 1 1 1 1 1	1	1 8'-5"x6'-10" 1 1 1 1 1 2 2 1 1 1 1	1				
ROOM OFFICE 207B OFFICE 207C OFFICE 207D OFFICE 207E OFFICE 212 OFFICE 217 OFFICE 217 OFFICE 220 OFFICE 225 OFFICE 226 OFFICE 232 OFFICE 233 OFFICE 234 OFFICE 234 OFFICE 236 CLASSROOM 243 STUDY ROOM 244 OFFICE 247 OFFICE 247 OFFICE 250 OFFICE 250 OFFICE 253 CONFERENCE 255 CLASSROOM 256 OFFICE 258C OFFICE 258E	2'-8"×4'-3"	3'-0"x6'-10"	L	4'-0"x6'-10"	1 1 1 1 1 1 1 1 1 1 3	1	1 8'-5"×6'-10" 1 1 1 1 1 1 1 1 1 1 1 1 1 1 1 1 1 1	1				
ROOM OFFICE 207B OFFICE 207C OFFICE 207D OFFICE 207E OFFICE 212 OFFICE 212 OFFICE 217 OFFICE 226 OFFICE 226 OFFICE 232 OFFICE 233 OFFICE 234 OFFICE 234 OFFICE 236 CLASSROOM 237 CLASSROOM 243 STUDY ROOM 244 OFFICE 247 OFFICE 250 OFFICE 250 OFFICE 255 CASSROOM 256 OFFICE 258C OFFICE 258E CONFERENCE 260	2'-8"x4'-3"	3'-0"x6'-10"	L	4'-0"x6'-10"	1 1 1 1 1 1 1 1 3 1 1 3 1 1 1 1 1 1 1 1	1	1 8'-5"x6'-10" 1 1 1 1 1 1 1 1 1 1 1 1 1 1 1 1 1 1	1				
ROOM OFFICE 207B OFFICE 207C OFFICE 207D OFFICE 207F OFFICE 212 OFFICE 217 OFFICE 217 OFFICE 225 OFFICE 226 OFFICE 232 OFFICE 233 OFFICE 234 OFFICE 234 OFFICE 236 CLASSROOM 237 CLASSROOM 243 STUDY ROOM 244 OFFICE 247 OFFICE 250 OFFICE 250 OFFICE 255 CONFERENCE 255 CLASSROOM 256 OFFICE 258E CONFERENCE 260 OFFICE 258E CONFERENCE 260	2'-8"×4'-3"	3'-0"x6'-10"	L	4'-0"x6'-10"	1 1 1 1 1 1 1 1 3 1 1 3 1 1 1 1 1 1 1 1	1	1 8'-5"×6'-10" 1 1 1 1 1 1 1 1 1 1 1 1 1 1 1 1 1 1	1				
ROOM OFFICE 207B OFFICE 207C OFFICE 207D OFFICE 207E OFFICE 207F OFFICE 212 OFFICE 217 OFFICE 220 OFFICE 225 OFFICE 226 OFFICE 233 OFFICE 233 OFFICE 234 OFFICE 234 OFFICE 236 CLASSROOM 237 CLASSROOM 243 STUDY ROOM 244 OFFICE 247 OFFICE 247 OFFICE 250 OFFICE 250 OFFICE 255 CASSROOM 256 OFFICE 258C OFFICE 258E CONFERENCE 260 OFFICE 263 COMPUTER LAB 270	2'-8"×4'-3"	3'-O"x6'-10"	L	4'-0"x6'-10"	1 1 1 1 1 1 1 1 3 1 1 3 1 1 1 1 1 1 1 1	1	1 8'-5"×6'-10" 1 1 1 1 1 1 1 1 1 1 1 1 1 1 1 1 1 1	1				
ROOM OFFICE 207B OFFICE 207C OFFICE 207D OFFICE 207F OFFICE 212 OFFICE 217 OFFICE 217 OFFICE 225 OFFICE 226 OFFICE 233 OFFICE 234 OFFICE 234 OFFICE 236 CLASSROOM 237 CLASSROOM 243 STUDY ROOM 244 OFFICE 247 OFFICE 250 OFFICE 250 OFFICE 255 CNFERENCE 255 CLASSROOM 256 OFFICE 258C OFFICE 258E CONFERENCE 260 OFFICE 258E CONFERENCE 260	2'-8"×4'-3"	3'-O"x6'-10"	L	4'-0"x6'-10"	1 1 1 1 1 1 1 1 3 1 1 3 1 1 1 1 1 1 1 1	1	1 8'-5"x6'-10" 1 1 1 1 1 1 1 1 1 1 1 1 1 1 1 1 1 1	1				

3

2

CLASSROOM 273

CLASSROOM 274

2

2

STAIR 251

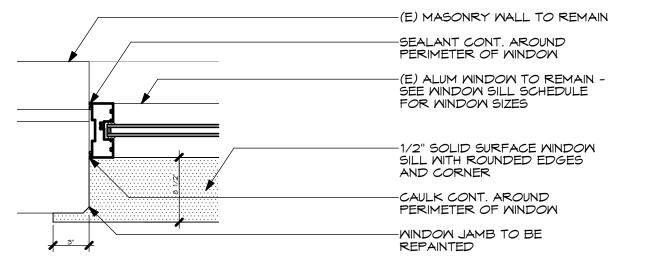
STAIR 252 STAIR 253

		MIN	DOM SI	LL SCH	EDULE									
LEVEL 3														
ROOM	MINDOM SIZES													
ROOM	2'-8"x4'-3"	3'-0"x6'-10"	3'-3"x6'-10"	4'-0"x6'-10"	5'-0"x6'-10"	7'-0"x6'-10"	8'-5"x6'-10"	10'-5"x6'-10						
			В	ASE BID										
OFFICE 306					3									
RECEPTION 307					2									
CONFERENCE 308					1		1							
RESEARCH LAB 315					1									
OFFICE 317					1									
OFFICE 320						1								
OFFICE 322							1							
CLASSR <i>OO</i> M 324					2	1	4							
CLASSR <i>OO</i> M 325							2							
CLASSR <i>OO</i> M 326		2	1	1										
GRAD OFFICE 326A				1										
CLASSR <i>OO</i> M 327							2							
CLASSR <i>OO</i> M 328							2							
CONFERENCE 329					1	1	2							
OFFICE 330					1									
OFFICE 331								1						
OFFICE 333					1									
OFFICE 334								1						
OFFICE 336					2									
OFFICE 337					1	1								
CLASSR <i>OO</i> M 339					2	1								
OFFICE 340							1							
OFFICE 341							1							
STAIR 351	2													
STAIR 354							1							
			ALT	ERNATE #1										
OFFICE 349								1						
OFFICE 353					1		1							
OFFICE 359														
OFFICE 360							1							
OFFICE 362					2									
CORRIDOR 358					1									
OFFICE 363					1									

	MIND	OM SHA	ADE SC	HEDULE							
LEVEL 1											
B004			MINDO	M SIZES							
ROOM	-	-	4'-0"x5'-6"	5'-0"x5'-6"	7'-0"×5'-6"	8'-5"x5'-6					
LAB 135						2					
CLASSROOM 151				2	1	2					
LEVEL 2											
ROOM WINDOW SIZES											
NOO!	3'-0"x6'-10"	3'-3"x6'-10"	4'-0"x6'-10"	5'-0"x6'-10"	7'-0"x6'-10"	8'-5"x6'-10					
CLASSROOM 274				2							
		1	<u>l</u>	<u>l</u>	1	ļ					
LEVEL 3											
ROOM			MINDO	M SIZES							
ROOM	3'-0"x6'-10"	3'-3"x6'-10"	4'-0"x6'-10"	5'-0"x6'-10"	7'-0"x6'-10"	8'-5"x6'-10					
CLASSROOM 324				2	1	4					
CLASSR <i>OO</i> M 325						2					
	2	1	1								
CLASSROOM 326											


GENERAL NOTES: (THIS SHEET ONLY)

A. CONTRACTOR TO VERIFY EXISTING ALL WINDOW OPENINGS




1 SOLID SURFACE MINDOM SILL DETAIL
A5.0





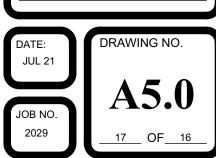
ARCHITECTS, P.A.
125 NORTH GARFIELD
POCATELLO, IDAHO 83204
(208) 232-1223




CLASSROOM REMODEL
DPW #21-225 - ISU LIBERAL ARTS, BLDG #

HEDU

DATE: DRAWING NO.



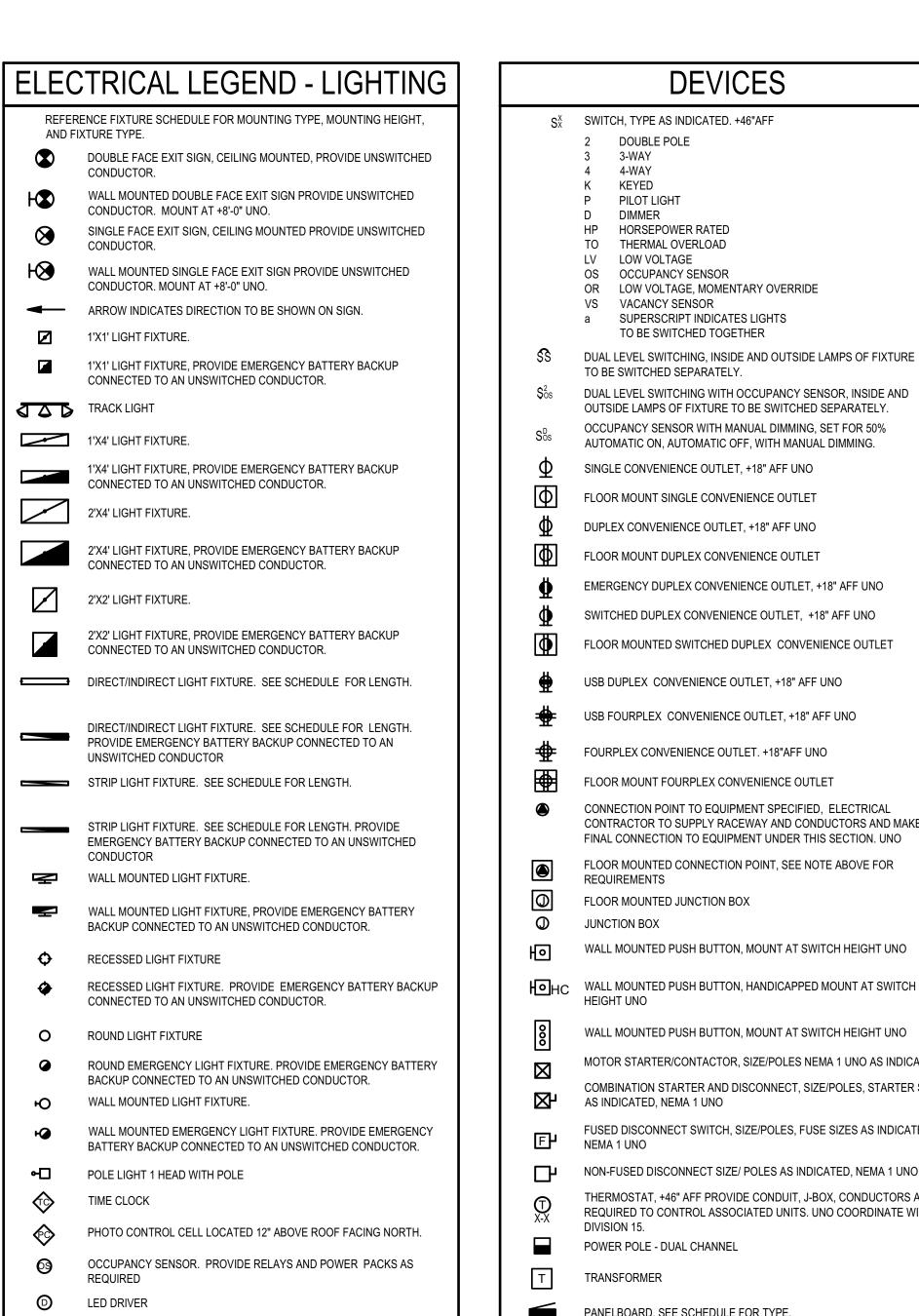
MUSGROVE ENGINEERING, P.A 234 S. Whisperwood Way Boise, ID 83709 208.384.0585 645 West 25th Stree daho Falls, ID 83402 208.523.2862 www.musgrovepa.com Project No. 21-134

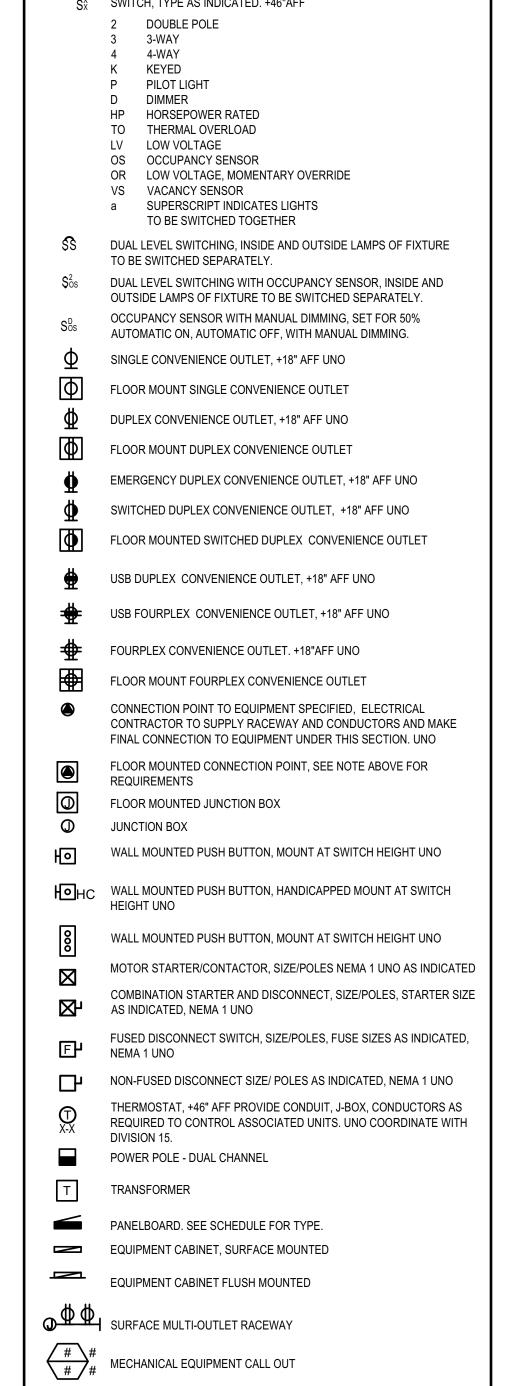


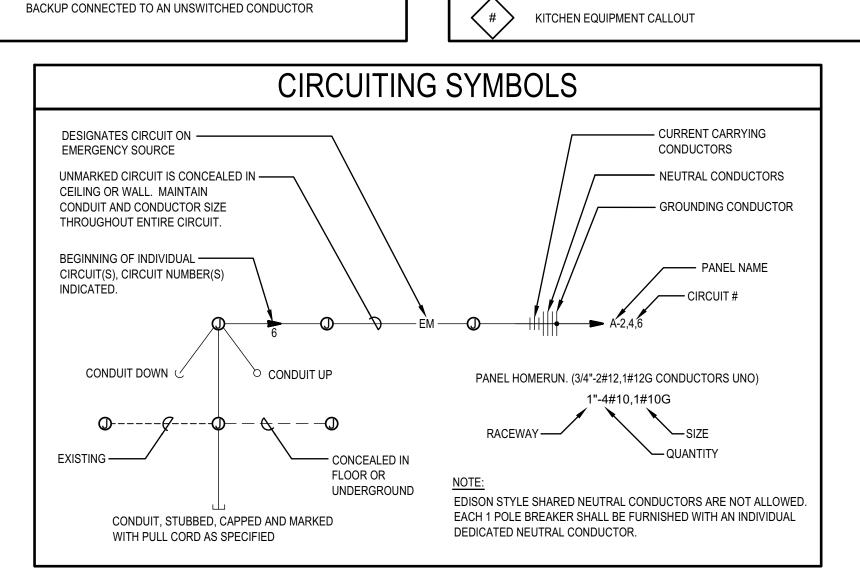
REVISIONS:

DRAWN BY: IH

DRAWING NO. DATE: JULY 21 $\mathbf{E0.0}$ JOB NO. 2029







EMERGENCY EGRESS LIGHTING WITH OUT FIXTURE HEADS. CONNECT

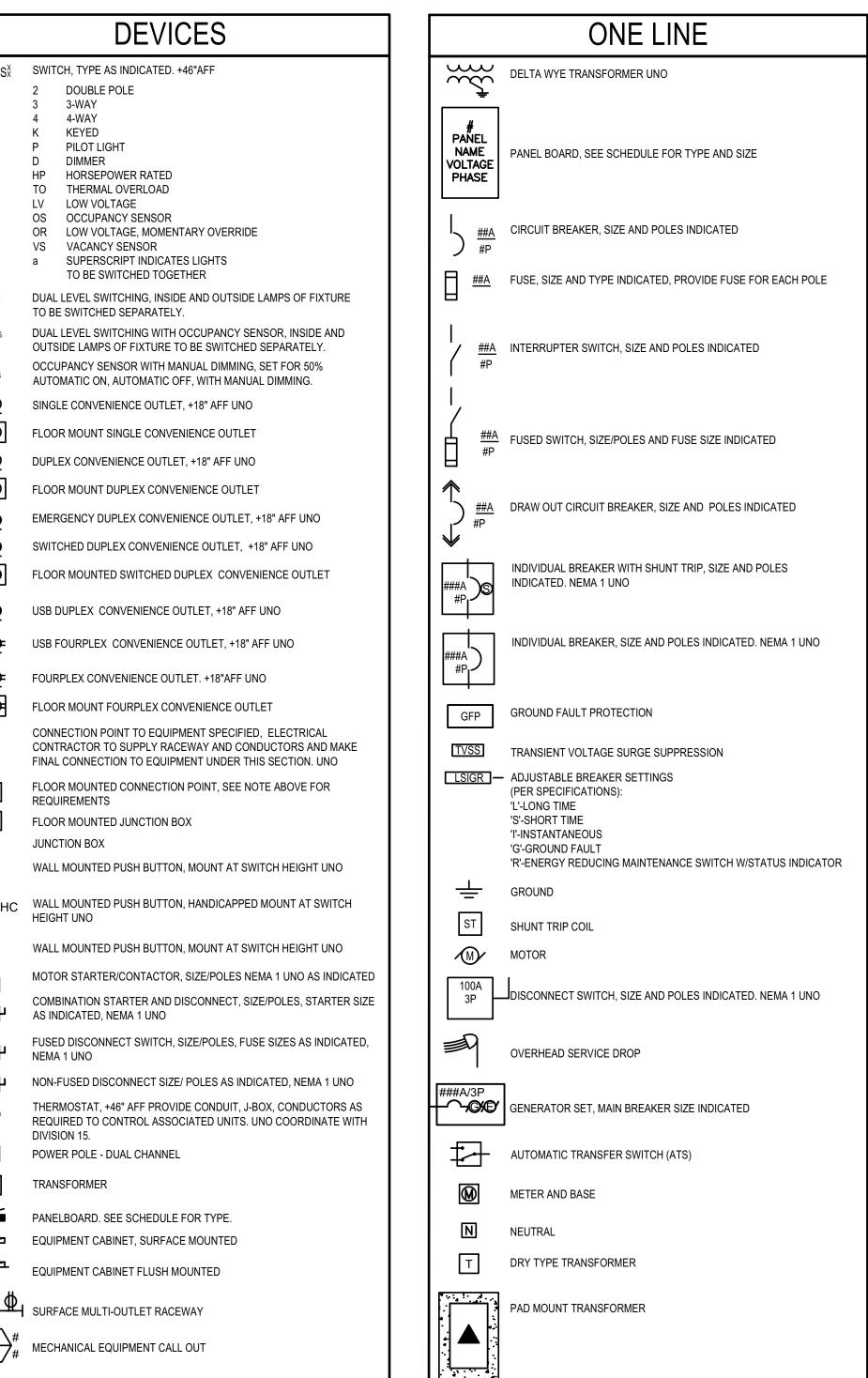
EMERGENCY EXTERIOR WALL PACK. PROVIDE EMERGENCY BATTERY

EMERGENCY EGRESS LIGHTING. CONNECT TO AN UNSWITCHED

INDICATES FIXTURE TYPE. REFER TO FIXTURE SCHEDULE.

TO AN UNSWITCHED CONDUCTOR.

EXTERIOR WALL PACK



SECURITY CCTV CAMERA POWER SUPPLY CCTV SYSTEM POWER SUPPLY ADJUSTABLE CAMERA (PAN/TILT/ZOOM) FIXED CAMERA CAMERA IN OUTDOOR HOUSING ADJUSTABLE CAMERA (PAN/TILT/ZOOM) IN OUTDOOR HOUSING **K**⋄ CCTV OUTLET, +18" UNO CEILING MOUNTED CCTV OUTLET SECURITY SYSTEM KEYPAD CONTROLLER COORDINATE BOX SIZE AND MUDRING WITH VENDOR CARD READER

CEILING MOUNTED MOTION SENSOR WALL MOUNTED MOTION SENSOR, MOUNTING HEIGHT INDICATED

THIS IS A STANDARD LIST OF COMMONLY USED ELECTRICAL SYMBOLS. SOME OF THE SYMBOLS SHOWN MAY NOT HAVE BEEN USED IN THIS DRAWING PACKAGE

PANIC BUTTON - MOUNTED UNDER COUNTER

ELECTRICAL ABBREVIATIONS

- AMPERES 6" ABOVE BACKSPLASH
- AFG ABOVE FINISHED GRADE
- AMPS INTERRUPTING CAPACITY AUTOMATIC TRANSFER SWITCH AMERICAN WIRE GAUGE
- BOTTOM OF DECK
- BOTTOM OF STRUCTURE CEILING MOUNTED
- CIRCUIT BREAKER
- COMPACT FLUORESCENT CF
- CONDUIT ONLY, PROVIDE PULL-LINE CURRENT TRANSFORMER
- DEMOLITION DÈMO DEMOLITION
- DOUBLE TWIN TUBE
- EXISTING ELECTRICAL CONTRACTOR **EMERGENCY LIGHT**
- FACP FIRE ALARM CONTROL PANEL
- GROUND FAULT CIRCUIT INTERRUPTER GROUND FAULT INTERRUPTER
- HIGH INTENSITY DISCHARGE
- HAND-OFF-AUTO HIGH PRESSURE SODIUM
- HVAC HEATING, VENTILATION, & AIR CONDITIONING
- ISOLATED GROUND IDAHO POWER COMPANY
- J-BOX JUNCTION BOX
- KILO VOLT-AMP KILOWATT KILOWATT HOUR
- LIGHTING CONTROL PANEL
- MAIN CIRCUIT BREAKER MOTOR CONTROL CENTER MAIN DISTRIBUTION PANEL
- MAIN LUGS ONLY MODULAR METERING CENTER METAL HALIDE
- MOUNTING NEUTRAL
- NORMALLY CLOSED NATIONAL ELECTRICAL CODE NOT IN CONTRACT
- NIGHT LIGHT NORMALLY OPEN
- NOT TO SCALE OVERHEAD
- OCCUPANCY SENSOR PHOTO-CONTROL
- POLYVINYL CHLORIDE **PWR** POWER
- REFERENCE RECEPTACLE RELOCATED
- SF SQUARE FEET
- TO BE DETERMINED TIME DELAY RELAY
- TDR TOE KICK TSP TWISTED SHIELDED PAIR TRT TRIPLE TUBE
- **TYPICAL** UNDERCABINET

TELEPHONE TERMINAL BOARD

- UNDERGROUND U.N.O. UNLESS NOTED OTHERWISE
- VA VOLT-AMPERE
- WG WIRE GUARD WP WEATHER PROOF/NEMA 3R
- PROVIDED/ PROVIDE AND INSTALL / PROVIDED AND PROVIDE BY INSTALLED BY / PROVIDE AND INSTALL INSTALLED/ INSTALL
- THIS IS A STANDARD LIST OF COMMONLY USED ELECTRICAL ABBREVIATIONS. SOME OF THE ABBREVIATIONS SHOWN ABOVE MAY NOT BE USED IN THIS DRAWING PACKAGE.

ELECTRICAL GENERAL NOTES

- THESE ELECTRICAL DRAWINGS ARE DIAGRAMMATIC IN NATURE; THEREFORE THE ELECTRICAL CONTRACTOR SHALL COORDINATE ALL ELECTRICAL EQUIPMENT AND DEVICE LOCATIONS WITH ARCHITECTURAL, MECHANICAL, AND PLUMBING DIVISIONS PRIOR TO ROUGH-IN. REFER TO AND COORDINATE WITH ARCHITECTURAL, MECHANICAL, AND PLUMBING DRAWINGS FOR ADDITIONAL WORK THAT IS REQUIRED BY THE ELECTRICAL CONTRACTOR.
- ALL CONDUIT AND JUNCTION BOXES ARE TO BE CONCEALED UNLESS LOCATED WITHIN DEDICATED ELECTRICAL OR MECHANICAL ROOMS. USE OF SURFACE MOUNTED RACEWAYS IN ALL OTHER SPACES MUST BE APPROVED BY THE ARCHITECT FOR EACH LOCATION. WHERE SURFACE RACEWAYS ARE APPROVED, UTILIZE WIREMOLD, OR APPROVED EQUAL, SURFACE MOUNTED RACEWAYS PAINTED TO MATCH SURROUNDING WALLS.
- REFER TO ARCHITECTURAL ELEVATIONS FOR OUTLET HEIGHTS WHERE THE SPECIFIC OUTLET HEIGHT IS NOT INDICATED. REFER TO THE ELECTRICAL LEGEND FOR THE DEFAULT OUTLET HEIGHT WHEN NOT INDICATED ON ELEVATIONS OR ON AT THE DEVICES.
- D. PROVIDE PULL-LINE IN ALL EMPTY CONDUITS.
- E. TERMINATE ALL LOW-VOLTAGE CONDUITS WITH INSULATED THROAT BUSHING.
- MECHANICAL EQUIPMENT INDICATED IS SHOWN IN AN APPROXIMATE LOCATION. COORDINATE EXACT LOCATION WITH MECHANICAL CONTRACTOR
- G. ALL NON-LOCKING, 120-V, 15 AND 20-AMP RECEPTACLES SHALL BE LISTED TAMPER-RESISTENT RECEPTACLES PER NEC 406.12

- H. THE ELECTRICAL DEMOLITION DRAWING(S) PROVIDED ARE INTENDED TO ASSIST THE ELECTRICAL CONTRACTOR IN ESTABLISHING AREAS REQUIRING DISCONNECTION, REMOVAL, OR RELOCATION OF ELECTRICAL EQUIPMENT, OUTLETS, WIRING, DEVICES, FIXTURES, ETC. AND MAY NOT INDICATE ALL DEVICES OR THE FULL EXTENT OF DEMOLITION AND RECONNECTION WHICH MAY BE REQUIRED. THE ELECTRICAL CONTRACTOR SHALL VISIT THE JOB SITE AND THOROUGHLY EXAMINE ALL REQUIRED DEMOLITION WORK AND INCLUDE ALL LABOR AND INCIDENTALS THAT WILL BE NECESSARY TO PERFORM DEMOLITION RECONNECTION AND TEMPORARY POWER CONNECTIONS IN THE
- ALL ELECTRICAL DEVICES AND WALLS INDICATED ON THE ELECTRICAL DEMOLITION DRAWING(S) ARE TO REMAIN UNLESS OTHERWISE NOTED.

SHEET INDEX

- ELECTRICAL COVER SHEET
- E0.1 LIGHTING COMPLIANCE AND LIGHTING DETAILS
- E0.2 ELECTRICAL OVERALL LAYOUT E1.0 MAIN LEVEL LIGHTING DEMOLITION AND INSTALLATION PLAN
- E2.0 LEVEL TWO LIGHTING DEMOLITION PLAN E2.1 LEVEL TWO LIGHTING INSTALLATION PLAN
- E3.0 LEVEL THREE LIGHTING DEMOLITION PLAN
- LEVEL THREE LIGHTING INSTALLATION PLAN
- E4.0 POWER PLANS E4.1 POWER PLANS
- E4.2 ELECTRICAL DETAILS
- LEGEND IS GENERAL IN NATURE. NOT ALL OF THE SYMBOLS SHOWN ARE USED IN THIS PROJECT.

Electrical Plan Review Note:

The stamped documentation has been Reviewed for Compliance in accordance with the NEC as adopted by the State of Idaho by an Electrical Plan Review. This shall not be construed as an approval of any violation of, or variance from Idaho's adopted codes, laws, standards, or rules. Final approval will be based upon on-site electrical inspections to field verify compliance.

ELECTRICAL SPECIFICATIONS

- ALL WORK SHALL BE IN ACCORDANCE WITH THE LATEST EDITION OF THE LOCALLY ADOPTED ELECTRICAL CODE, ALL LOCAL CODES, AND TO THE FULL ACCEPTANCE OF THE AUTHORITY HAVING JURISDICTION.
- OBTAIN ALL PERMITS, COORDINATE, FURNISH, INSTALL, CONNECT AND TEST ALL ELECTRICAL EQUIPMENT REQUIRED FOR ALL THE SYSTEMS INSTALLED UNDER THIS CONTRACT TO INSURE COMPLETE AND FULLY OPERATIONAL
- CONTRACTOR SHALL MAINTAIN A COMPLETE SET OF AS-BUILT DRAWINGS AS-BUILT SET OF DRAWINGS SHALL BE UPDATED DAILY AND SHALL DOCUMENT THE ACTUAL INSTALLED CONDITION OF THE ENTIRE ELECTRICAL INSTALLATION. AS-BUILT SET OF DRAWINGS SHALL BE AVAILABLE AT ALL TIMES ON THE SITE FOR INSPECTION BY CODE OFFICIALS, OWNER, ARCHITECT
 - PROTECT ALL EXISTING WORK FROM DAMAGE DURING CONSTRUCTION.
- DESIGN IS BASED ON BEST AVAILABLE INFORMATION. CONTRACTOR SHALL FIELD VERIFY EXISTING CONDITIONS TO DETERMINE STATUS OF ACTUAL CONDITIONS AS THEY RELATE TO THE SCOPE OF WORK AS SHOWN ON THESE
- F. COORDINATE ALL ELECTRICAL WORK WITH ALL OTHER TRADES.
- COORDINATE EXACT LOCATION AND MOUNTING HEIGHTS OF ALL ELECTRICAL EQUIPMENT AND DEVICES WITH THE ARCHITECTURAL ELEVATIONS AND DETAILS PRIOR TO ROUGH-IN.
- DEMOLITION WORK IS A PART OF THIS PROJECT. SEE DRAWINGS FOR EXISTING ELECTRICAL DEVICES TO BE REMOVED. REMOVE ASSOCIATED BOXES, RACEWAYS AND CONDUCTORS BACK TO SOURCE, AND MAKE SAFE.
- ALL MATERIALS AND EQUIPMENT FURNISHED TO THE PROJECT SHALL BE NEW AND SHALL BEAR THE LISTING LABEL OF A NATIONALLY RECOGNIZED TESTING LAB AS DEFINED BY OSHA.
- ALL ELECTRICAL DEVICES AND TERMINALS SHALL BE RATED 75°C MINIMUM.
- ALL CONDUCTORS SHALL BE STRANDED COPPER, 600 VOLT RATED. INSULATION TYPE SHALL BE THHN/THWN, FULLY COLOR CODED WITH GAUGE, TYPE AND MANUFACTURER MARKED EVERY 24" ALONG. CONDUCTOR COLOR CODE SHALL BE AS FOLLOWS:

<u>208Y/120 VOL</u>	T SYSTEM	<u>480</u>	<u>)Y/277 VOL</u>	<u>T SYSTEM</u>	
PHASE A	- BLACK	Р	PHASE A	- BROWN	
PHASE B	- RED	P	HASE B	- ORANGE	
PHASE C	- BLUE	P	HASE C	- YELLOW	
NEUTRAL	- WHITE	N	IEUTRAL	- GRAY	
GROUND	- GREEN	G	ROUND	- GREEN	
 MINIMUM SIZE WIRE	FOR POWER	AND LIGHTING	CIRCUITS	SHALL BE #12 AWO	Э.
ALL POWER AND LIG	HTING COND	UCTORS SHAL	L BE ROUT	ED IN 3/4" CONDUI	Т

- EMT OR MC TYPE CABLE IS ALLOWED WHEN CONCEALED IN INTERIOR SPACES MC TYPE CABLE IS NOT ALLOWED FOR HOMERUNS.
- N. MAKE ALL CONNECTIONS TO EQUIPMENT PER MANUFACTURER'S
- O. ALL EQUIPMENT, SWITCHING DEVICES AND PANELS SHALL BE MOUNTED SO AS TO BE ACCESSIBLE AND SHALL BE MOUNTED PLUMB AND SQUARE WITH
- DEVICES AND RACEWAYS PENETRATING FIRE RATED WALLS AND FLOORS SHALL BE SEALED WITH FIRE RESISTIVE MATERIAL, COMPATIBLE WITH CONSTRUCTION PENETRATED, TO MAINTAIN RATING OF THE WALL. SEALANT SYSTEM SHALL BE A U.L. APPROVED SYSTEM AND INSTALLED PER MANUFACTURER'S INSTRUCTIONS.
- Q. FURNISH AND INSTALL PULL CORD IN ALL EMPTY CONDUITS.
- ALL JUNCTION BOX COVERS WITH POWER WIRING SHALL HAVE THE PANEL AND CIRCUIT LABELED ON THE OUTSIDE SURFACE. ALL LABELS FOR EXPOSED JUNCTION BOXES IN "FINISHED AREAS" SHALL BE LABELED UTILIZING SELF ADHESIVE LABELS PRODUCED BY A MECHANICAL LABELING MACHINE. LABELS FOR JUNCTION BOX COVERS IN CONCEALED LOCATIONS SHALL CONSIST OF THE INFORMATION BEING NEATLY HANDWRITTEN ON THE OUTSIDE SURFACE OF THE COVER WITH A PERMANENT STYLE MARKER.
- CLEARLY LABEL ALL ACCESSIBLE CONDUIT STUBS WITH SYSTEM NAME AND LOCATION (ROOM NUMBER) WHERE THE OTHER END OF THE CONDUIT TERMINATES. USE INDELIBLE INK. THE LABELS SHALL BE LOCATED ON THE CONDUIT IN A POSITION THAT CAN BE EASILY READ.
- ALL 1 POLE BREAKER CIRCUITS SHALL HAVE AN INDEPENDENT NEUTRAL CONDUCTOR. NO EDISON STYLE SHARED NEUTRAL CONDUCTORS ARE
- ALL CONDUCTORS IN ELECTRICAL PANELS, CABINETS AND EQUIPMENT SHALL BE NEATLY TRAINED AND LACED.
- THE CONTRACTOR SHALL PROVIDE UPDATED CIRCUIT PANEL DIRECTORIES FOR ALL PANELS. DIRECTORIES SHALL BE TYPED.
- W. PROVIDE ELECTRICAL SUBMITTALS FOR EQUIPMENT SHOWN AS REQUIRED BY DIVISION 1 SPECIFICATIONS.
- ELECTRICAL CONTRACTOR SHALL OBTAIN THE AVAILABLE FAULT CURRENT VALUE FROM THE LOCAL UTILITY OR THE ONE-LINE DIAGRAM AND LABEL THE MAIN BREAKER WITH THAT VALUE.
- SWITCH AND RECEPTACLE LABELING: IDENTIFY PANELBOARD AND CIRCUIT NUMBER FROM WHICH DEVICES ARE SERVED. USE MACHINE PRINTED LABEL AND 1/8" TEXT. INSTALL ON THE OUTSIDE OF THE FACEPLATE FOR RECEPTACLES AND INSIDE THE FACEPLATE FOR SWITCHES.

BLD2107-00040 REVIEWED FOR CODE COMPLIANCE This approval shall not be construed to be an approval of any violation of, or variance from, Idaho's adopted codes, standards, laws or rules applicable to this project.

SEPARATE BUILDING PERMIT


REQUIRED FOR CONSTRUCTION

FILE NAME: 2029_Liberal Arts_R06 UPDATE: 2021.03.22.





MUSGROVE ENGINEERING, P.A. 234 S. Whisperwood Way Boise, ID 83709 208.384.0585 645 West 25th Street Idaho Falls, ID 83402 208.523.2862 www.musgrovepa.com Project No. 21-134



LIGHTING FIXTURE SCHEDULE (21-134) TYPE DESCRIPTION LAMPS WATTS MFG. & CATALOG NUMBER OR EQUAL BY NOTES LIGHTOLIER 2'X4' LED FLAT PANEL SWITCHABLE LUMENS LITHONIA NO. SET TO 4000 LUMENS, MVOLT RECESSED 4000K 32 CPANL 2X4 40/50/60LM 40K M2 **METALUX** H.E. WILLIAMS 2'X4' LED FLAT PANEL SWITCHABLE LUMENS LITHONIA NO. LIGHTOLIER LED SET TO 4000 LUMENS, MVOLT RECESSED 4000K 32 CPANL 2X4 40/50/60LM 40K M2 **METALUX** WITH EMERGENCY CONSTANT POWER BATTERY PACK H.E. WILLIAMS PS1055CP FMC EMI LIGHTING FIXTURE SCHEDULE NOTES:

1 SUBSTITUTIONS WILL BE ALLOWED IF SUBMITTED PRIOR TO BID DATE BY THE GREATER OF: 7 BUSINESS DAYS OR THE TIME PERIOD SPECIFIED BY DIVISION 1 SPECIFICATIONS, AND IF DEEMED EQUAL BY THE ENGINEER. THE CONTRACTOR IS RESPONSIBLE FOR ENSURING SUBSTITUTED FIXTURES MEET OR EXCEED THE SPECIFICATIONS OF THE FIXTURES SPECIFIED.



Project Information

Energy Code: 2018 IECC Project Title: ISU LIBERAL ARTS Project Type: New Construction

Designer/Contractor:
MATTHEW BRADLEY
MUSGROVE ENGINEERING PA Construction Site: Owner/Agent: POCATELLO, ID ISU LIBERAL ARTS POCATELLO, ID 645 WEST 25TH STREET Additional Efficiency Package(s) IDAHO FALLS, ID 83402

High efficiency HVAC. Systems that do not meet the performance requirement will be identified in the mechanical requirements checklist report.

Allowed Interior Lighting Power

	Α	В	С	D
Д	rea Category	Floor Area (ft2)	Allowed Watts / ft2	Allowed Watts (B X C)
1-School/University		11046	0.81	8947
			Total Allowed Watts	= 8947

208-523-2862

MATTB@MUSGROVEPA.COM

Total Proposed Watts = 5152

BLD2107-00040

COMPLIANCE

REVIEWED FOR CODE

This approval shall not be construed to be an approval of any violation of, or variance from, Idaho's adopted codes, standards,

laws or rules applicable to this project. SEPARATE BUILDING PERMIT

REQUIRED FOR CONSTRUCTION

Proposed Interior Lighting Power

A Fixture ID : Description / Lamp / Wattage Per Lamp / Ballast	B Lamps/ Fixture	C # of Fixtures		E (C X D)
1-School/University LED 1: A: LED Panel 33W:	1	161	32	5152

Interior Lighting PASSES: Design 42% better than code


Interior Lighting Compliance Statement

Compliance Statement: The proposed interior lighting design represented in this document is consistent with the building plans, specifications, and other calculations submitted with this permit application. The proposed interior lighting systems have been designed to meet the 2018 IECC requirements in COM*check* Version 4.1.5.1 and to comply with any applicable mandatory requirements listed in the Inspection Checklist.

MATTHEW BRADLEY, P.E. Name - Title



COPYRIGHT 2021 EN•HAYES•SHROPSH ARCHITECTS, P.A.



PROJE(BLDG #4 ORIN(DPW #2]

REVISIONS:

DRAWING NO. DATE: JULY 21

JOB NO. 2029



CLASSROOM [151]

E1.0

E1.0

DEMO KEYED NOTES:

EXISTING LIGHTING FIXTURE TO BE REMOVED.

2. EXISTING LIGHTING SWITCH TO BE REPLACED WITH DIMMER.

1 CLASSROOM #151 LIGHTING DEMOLITION PLAN

3 LAB #135 LIGHTING DEMOLITION PLAN


E1.0

1/4" = 1'-0"

PLAN NORTH

E1.0

SYMBOL USED FOR NOTE CALLOUT.



FLOORING REPLACEMENT PROJECT DPW #21-225 - ISU LIBERAL ARTS, BLDG #4

LEVEL LIGHTING DEMOLITION AND INSTALLATION PLAN

REVISIONS:

DATE: JULY 21

DRAWING NO. JOB NO. 2029



www.musgrovepa.com **DEMO KEYED NOTES:**

SYMBOL USED FOR NOTE CALLOUT.

- 1. EXISTING LIGHTING FIXTURE TO BE REMOVED.
- 2. EXISTING LIGHTING SWITCH TO BE REPLACED WITH DIMMER.



COPYRIGHT 2021 JENSEN•HAYES•SHROPSHI ARCHITECTS, P.A.



REPLACEMENT PROJECT 25 - ISU LIBERAL ARTS, BLDG #4

REVISIONS:

BLD2107-00040

REVIEWED FOR CODE COMPLIANCE

This approval shall not be construed to be an approval of any violation of, or variance from, Idaho's adopted codes, standards, laws or rules applicable to this project.

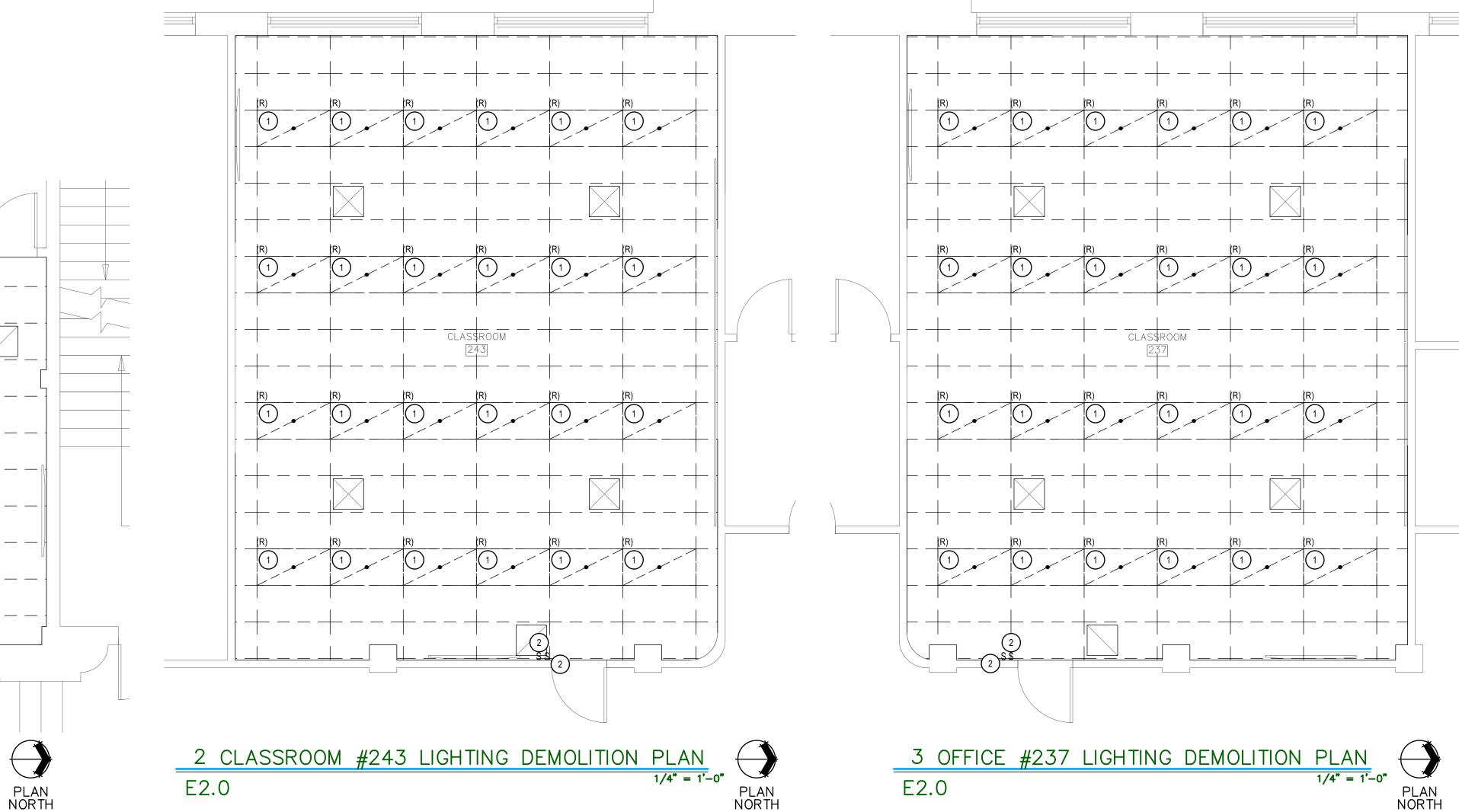
SEPARATE BUILDING PERMIT REQUIRED FOR CONSTRUCTION

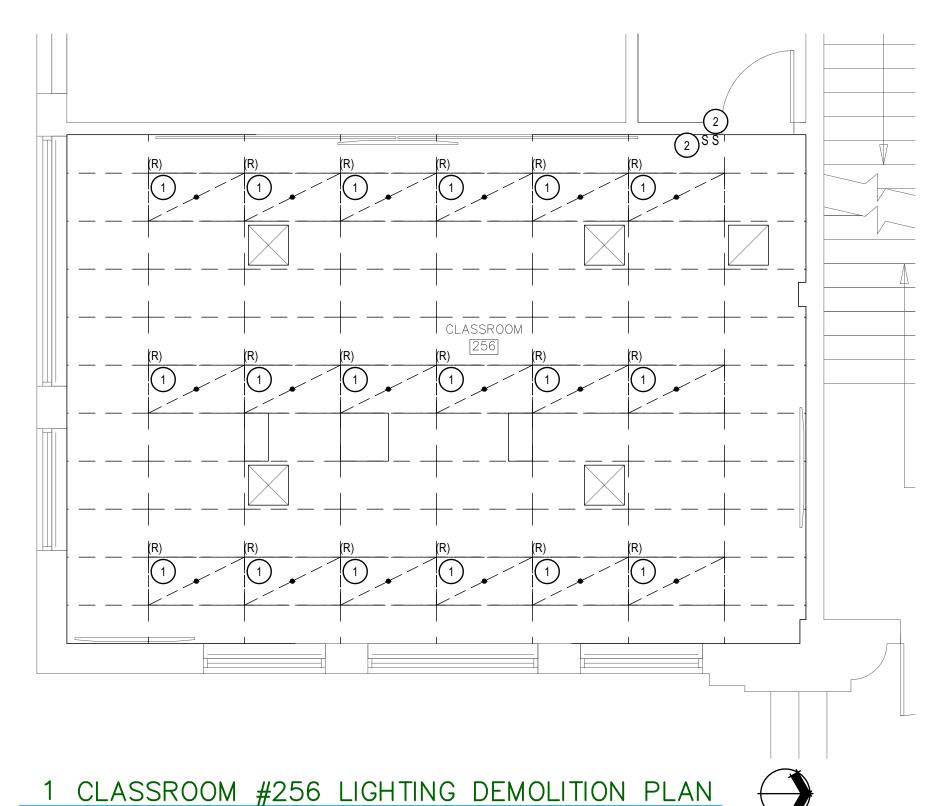
FLOORING DPW #21-22

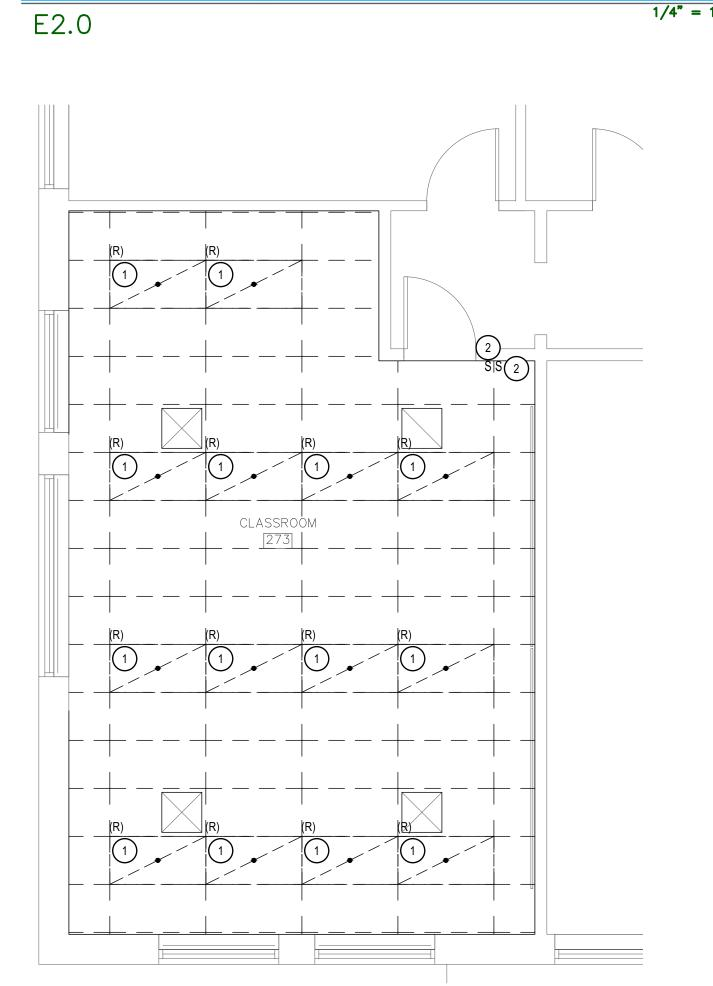
DATE: JULY 21

DRAWING NO. JOB NO.

2029 FILE NAME: 2029_Liberal Arts_R06 UPDATE: 2021.03.22. DRAWN BY: IH



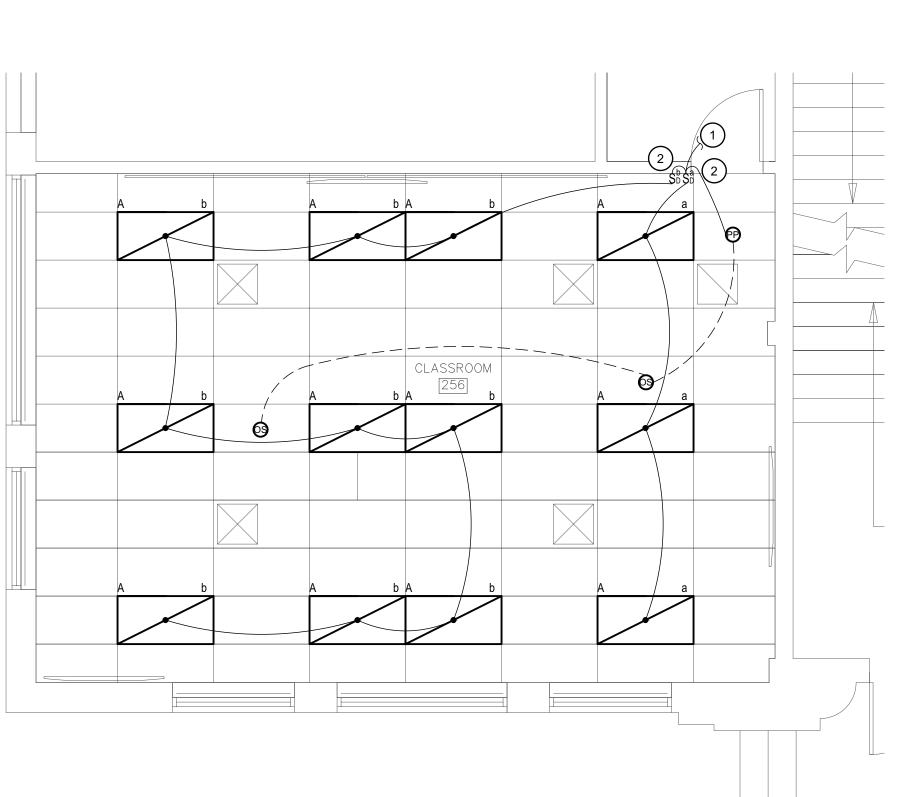


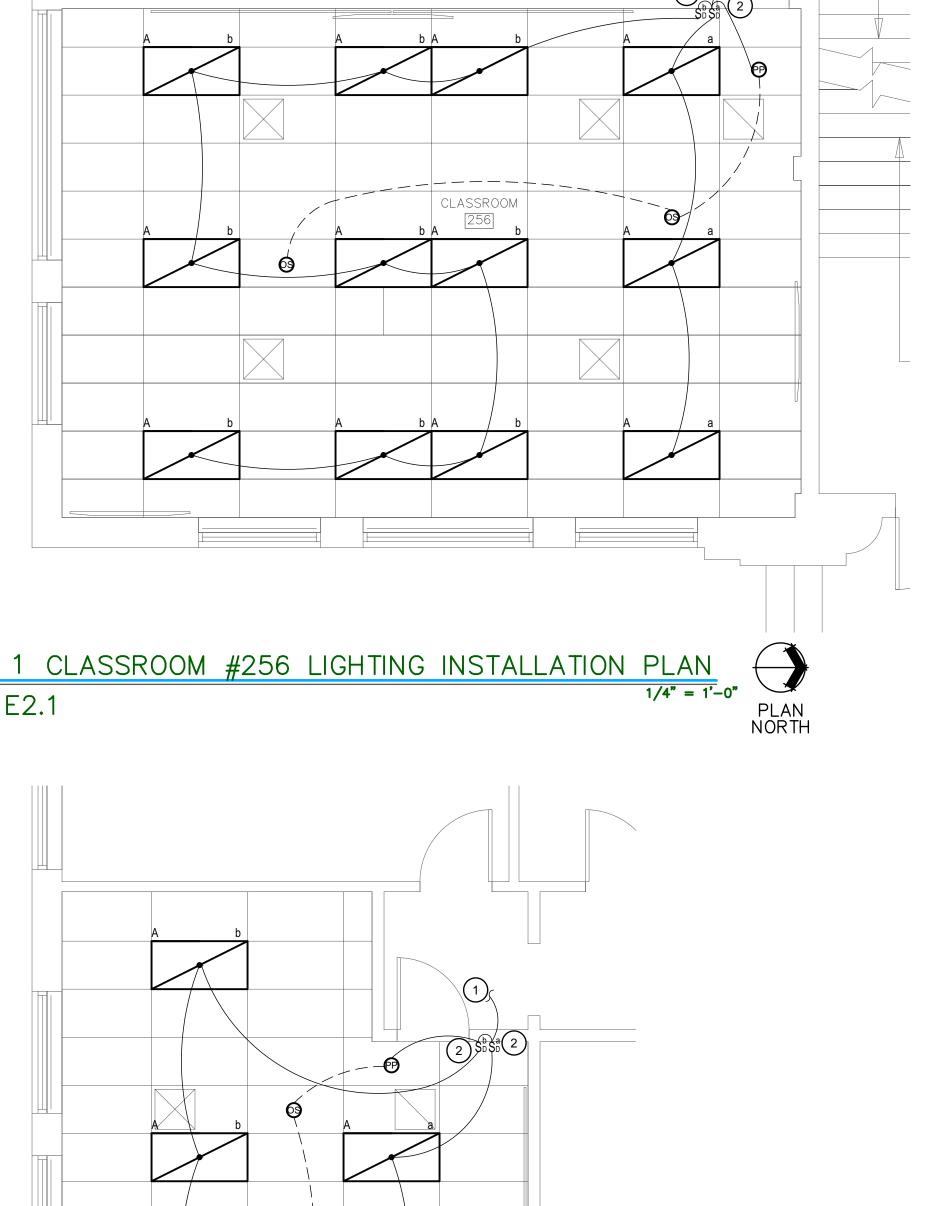


4 CLASSROOM #273 LIGHTING DEMOLITION PLAN E2.0

PLAN NORTH

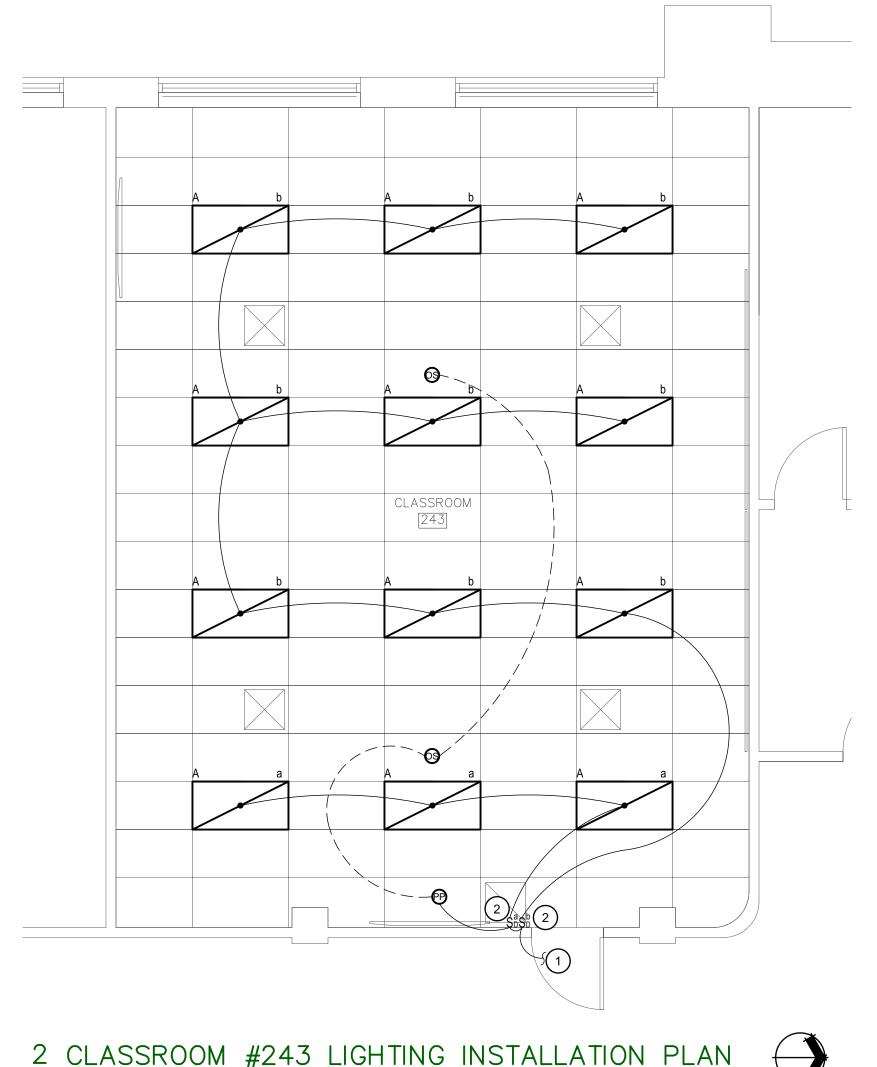
1/4" = 1'-0"





CLASSROOM 273


E2.1



2 CLASSROOM #243 LIGHTING INSTALLATION PLAN 1/4" = 1'-0"

PLAN NORTH

CLASSROOM 3 OFFICE #237 LIGHTING INSTALLATION PLAN



2. INSTALL 0-10V DIMMING CONDUCTORS TO ALL LIGHTS CONTROLLED BY THIS SWITCH.

COPYRIGHT 2021 INSEN•HAYES•SHROPSHIR ARCHITECTS, P.A.

FLOORING REPLACEMENT PROJECT DPW #21-225 - ISU LIBERAL ARTS, BLDG #4

REVISIONS:

DRAWING NO. DATE: JULY 21 JOB NO. 2029 FILE NAME: 2029_Liberal Arts_R06 UPDATE: 2021.03.22. DRAWN BY: IH





4 CLASSROOM #273 LIGHTING INSTALLATION PLAN

PLAN NORTH

BLD2107-00040 REVIEWED FOR CODE COMPLIANCE This approval shall not be construed to be an approval of any violation of, or variance from, Idaho's adopted codes, standards, laws or rules applicable to this project. SEPARATE BUILDING PERMIT REQUIRED FOR CONSTRUCTION

1/4" = 1'-0"
PLAN
NORTH






DEMOLITION KEYED NOTES:

SYMBOL USED FOR NOTE CALLOUT.

- A. POWER POLES TO BE REMOVED. REMOVE ALL POWER ASSOCIATED WITH POWER POLE BACK TO PANEL A. VERIFY ALL EXISTING CIRCUIT INFORMATION PRIOR TO DEMOLITION.
- B. DATA IN POWER POLE TO BE REMOVED BACK TO DATA RACK IN CUSTODIAL 163.



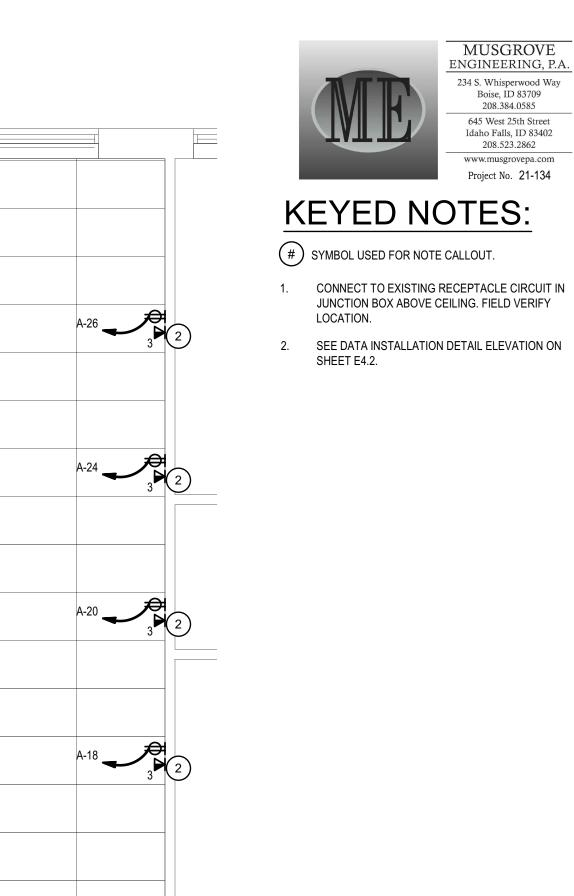
E4.0

148

~-EXISTING PANEL A

1 LAB #135 POWER DEMOLITION PLAN

E4.0



PLAN NORTH

STORAGE [122]

SOUND BOOTH

BLD2107-00040

REVIEWED FOR CODE COMPLIANCE

This approval shall not be construed to be an approval of any violation of, or variance from, Idaho's adopted codes, standards, laws or rules applicable to this project.

SEPARATE BUILDING PERMIT REQUIRED FOR CONSTRUCTION

-EXISTING PANEL A

2 LAB #135 POWER INSTALLATION PLAN

AREA OF WORK


3 OVERALL ELECTRICAL PLAN


E4.0

NEWS_ROOM

1/4" = 1'-0"


PLAN NORTH





234 S. Whisperwood Way Boise, ID 83709 208.384.0585

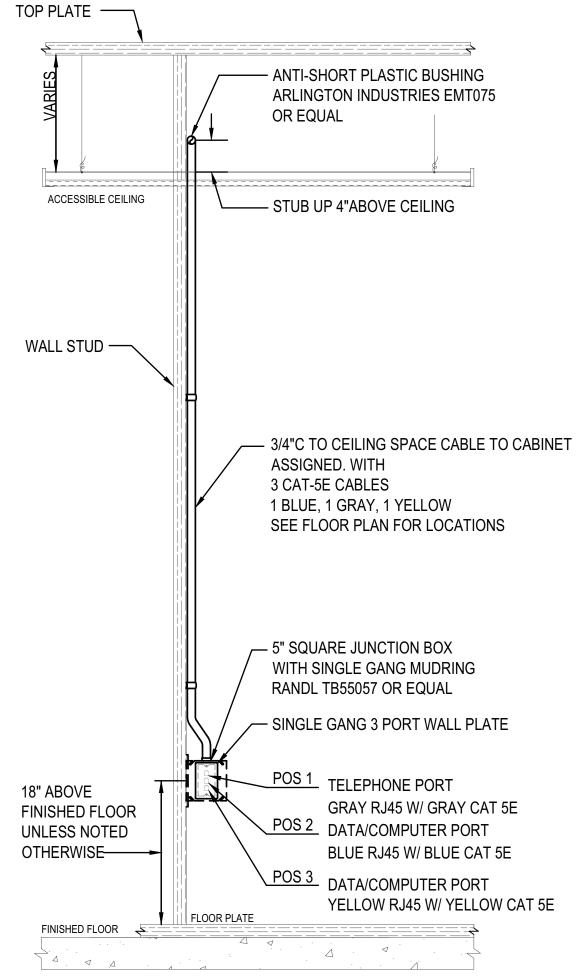
645 West 25th Street Idaho Falls, ID 83402 208.523.2862 www.musgrovepa.com Project No. 21-134



REVISIONS:

DATE: JULY 21

DRAWING NO. JOB NO. 2029



ELECTRICAL CONTRACTOR RESPONSIBLE FOR INSTALLATION OF ROUGH-IN. CABLES PROVIDED AND BY NETWORKING CONTRACTOR. TYPICAL DETAIL - ACTUAL INSTALLATION MAY VARY

DATA INSTALLATION ELEVATION

SCALE: 1" = 1'-0"



MUSGROVE ENGINEERING, P.A. 234 S. Whisperwood Way Boise, ID 83709 208.384.0585 645 West 25th Street Idaho Falls, ID 83402 208.523.2862 www.musgrovepa.com Project No. 21-134

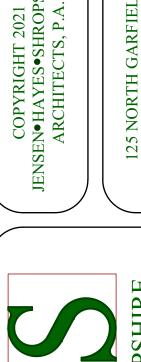



P	NEL: A	PROJEC	CT: ISU C	CLASSR	оом г	REM	ODEL									
VOL	TAGE: 240 / 120 V	1	PH	3	WIRE		AMPERE	RATING:	125A	WIT	ТН	100A	СВ		MOUNTING: FLUSH	
BASI	S OF DESIGN PANEL TYPE:	LOAD	ENTER				NEM A EN	CLOSURE TYPE	:	1				PANE	EL AIC RATING: 10000 AIC	
СКТ	NOTES:							REMARKS:								
1. EX	STING BREAKER							TWO SECTION	BOARD.	PROVI	DE S	ECTION 1	WITHE	EED THR	OUGH LUGS.	
2. NE	W BREAKER							MAINTAIN SPE	ECIFIED CO	NDUIT	AND	FEEDER	SIZEFF	ROM SEC	TION 1 TO SECTON 2	
		CKT	LOAD	LOAD	AMP	S/		LOAD (VA)		AM	PS/	LOAD	LOAD	CKT		
CKT	DESCRIPTION	NOTE	VA	AMPS	POLE	S	A	N/A	С	POL	ES	AMPS	VA	NOTE	DESCRIPTION	CKT
1	MAIN	1		0.0	20	1	0			20	1	0.0		1	SPARE	2
3	***	1		0.0	20	1			180	20	1	1.5	180	2	RECEPT LAB 135	4
5	***	1		0.0	20	1	180			20	1	1.5	180	2	RECEPT LAB 135	6
7	REAR TABLE OUTLETS LEFT DESK	1		0.0	20	1			0	20	1	0.0		1	SPA RE MIDDLE ROW BLUE	8
9	REAR TABLE OUTLETS MIDDLE DESK	1		0.0	20	1	180]		20	1	1.5	180	2	RECEPT LAB 135	10
11	SPARE REAR TABLE BLUE	1		0.0	20	1			0	20	1	0.0		1	SPARE MIDDLE ROW BLACK	12
13	REAR TABLE OUTLETS RIGHT DESK	1		0.0	20	1	180] .		20	1	1.5	180	2	RECEPT LAB 135	14
15	SPARE REAR TABLE BLACK	1		0.0	20	1			0	20	1	0.0		1	SPA RE	16
17	PRINTER	1		0.0	20	1	180] .		20	1	1.5	180	2	RECEPT LAB 135	18
19	CEILING OUTLET TELCOM	1		0.0	20	1			180	20	1	1.5	180	2	RECEPT LAB 135	20
21	SPARE	1		0.0	20	1	0			20	1	0.0		1	SPA RE	22
23	BLANK			0.0					180	20	1	1.5	180	2	RECEPTS LAB 135	24
25	BLANK			0.0			180			20	1	1.5	180	2	RECEPTS LAB 135	26
27	BLANK			0.0				_ [0	20	1	0.0		2	SPA RE	28
29	BLANK			0.0			0					0.0				30
							900.0	_	540.0	VA						

2.3 AMPS

1440 TOTAL VA

3.8





REPLACEMENT PROJEC' 25 - ISU LIBERAL ARTS, BLDG #4

FLOORING DPW #21-22

REVISIONS:

BLD2107-00040

REVIEWED FOR CODE COMPLIANCE

This approval shall not be construed to be an approval of any violation of, or variance from, Idaho's adopted codes, standards, laws or rules applicable to this project.

SEPARATE BUILDING PERMIT REQUIRED FOR CONSTRUCTION

DATE: JULY 21

DRAWING NO. JOB NO. 2029